


This document is dated September 25, 2024

UNAUDITED ANNUAL REPORT

For the Years Ended June 30, 2024 and 2023

The information in this report has been provided by CommonSpirit Health



	Page
MANAGEMENT DISCUSSION AND ANALYSIS OF FINANCIAL CONDITION AND RESULTS OF OPERATIONS	1
- Overview	1
- Forward-Looking Statements	2
- Financial Highlights and Summary	2
- Acquisitions, Affiliations and Divestitures	3
- California Provider Fee Program	4
- Cybersecurity Incident	4
Results of Operations	5
- Operating Revenues and Volume Trends	5
- Operating Revenues by Region	8
- Operating Expenses	10
- Nonoperating Results	12
Balance Sheet Metrics	13
- Liquidity	14
- Capital Resources	14
- Debt Portfolio	15
Strategic Focus and Priorities	16

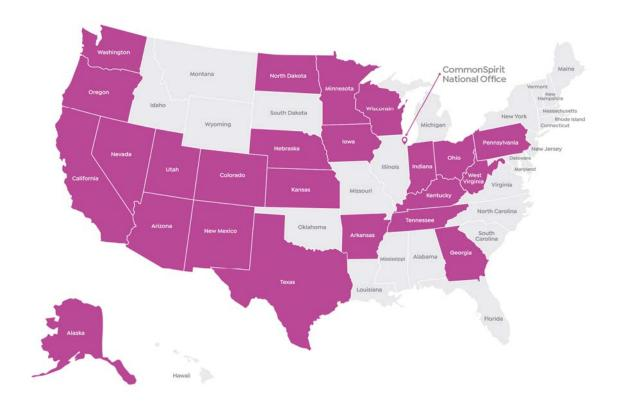
Exhibit I – Consolidated Financial Statements as of and for the Years Ended June 30, 2024 and 2023, With Report of Independent Auditors 20

Management Discussion and Analysis of Financial Condition and Results of Operations

Overview

CommonSpirit Health is a Colorado nonprofit public benefit corporation exempt from federal and state income taxes. CommonSpirit Health is a Catholic health care system sponsored by the public juridic person, Catholic Health Care Federation ("CHCF").

CommonSpirit Health owns and operates health care facilities in 24 states and is the sole corporate member (parent corporation) of other primarily nonprofit corporations. CommonSpirit Health and substantially all of its direct affiliates and subsidiaries have been granted exemptions from federal income tax as charitable organizations under Section 501(c)(3) of the Internal Revenue Code. With its national office in Chicago, and a team of approximately 150,000 employees and over 25,000 physicians and advanced practice clinicians, as of September 25, 2024, CommonSpirit Health is comprised of approximately 2,300 care sites, including 137 hospitals accounted for in continuing operations, consisting of academic health centers, major teaching hospitals, and critical access facilities; community health services organizations; accredited nursing colleges; home health agencies; living communities; a medical foundation and other affiliated medical groups; and other facilities and services that span the inpatient and outpatient continuum of care. An additional 21 hospitals are operated through unconsolidated joint ventures. The consolidated financial statements in Exhibit I include CommonSpirit Health and its direct affiliates and subsidiaries (together, "CommonSpirit" or the "System").



Forward-Looking Statements

Certain of the discussions in this document may include "forward-looking statements" which involve known and unknown risks and uncertainties inherent in the operation of health care facilities. Actual actions or results may differ materially from those presented herein, and past or current trends may not continue. Specific factors that might cause such differences include competition from other health care facilities in the service areas of CommonSpirit, federal and state regulation of health care providers, staffing shortages, organized labor initiatives, and reimbursement policies of the state and federal governments and managed care organizations. In particular, statements that are preceded by, followed by or include the word "believes," "estimates," "expects," "anticipates," "plans," "intends," "scheduled," or other similar expressions are or may constitute forward-looking statements.

CommonSpirit has presented its operating results for the years ended June 30, 2024 and 2023, in accordance with accounting principles generally accepted in the United States of America ("GAAP") and on a non-GAAP basis for EBITDA (earnings before interest, tax, depreciation and amortization, and nonoperating income). The non-GAAP financial measures are in addition to, not a substitute for, measures of financial performance prepared in accordance with GAAP.

CommonSpirit believes that its presentation of non-GAAP financial measures provides useful supplementary information to and facilitates additional analysis by investors. CommonSpirit uses certain non-GAAP financial measures to enhance an investor's overall understanding of the financial performance and prospects for the future of CommonSpirit's ongoing business activities by facilitating comparisons of results of ongoing business operations among current, past and future periods.

Financial Highlights and Summary

CommonSpirit reduced its operating loss to \$581 million during the year ended June 30, 2024, compared to a \$1.3 billion operating loss in the prior year. Normalized for the California provider fee program, operating losses for the years ended June 30, 2024 and 2023, were \$875 million and \$1.2 billion, respectively.

CommonSpirit's EBITDA increased to \$1.6 billion for the year ended June 30, 2024, from \$698 million during the prior year. The EBITDA margin for the year ended June 30, 2024, increased to 4.2% from 2.0% in the prior year. Normalized for the California provider fee program, EBITDA for the year ended June 30, 2024, was \$1.3 billion, or an EBITDA margin of 3.5%, compared to \$748 million, or an EBITDA margin of 2.2%, in the prior year.

The improvement in CommonSpirit's financial performance is primarily due to strong volume and reductions in labor costs due to lower length-of-stay and higher productivity. For the year ended June 30, 2024, CommonSpirit's volumes on an adjusted admission basis were favorable to the prior year by 6.6%. On a same-store basis, adjusted admissions were favorable to the prior year by 5.2%. The acute average length of stay (ALOS) of 4.76 days for the year ended June 30, 2024, was lower than the prior year of 4.94, primarily due to length of stay reduction efforts focusing on timely discharge of patients to the home and partnering with post-acute providers to facilitate discharges.

Due to continued cost reduction initiatives and productivity enhancement efforts, CommonSpirit's normalized supply costs per adjusted admission decreased from the prior year by 0.4%, and FTE's per adjusted admission decreased from prior year by 4.6%. The modest revenue increases are a function of reduced acuity, offset by continued challenges with payors on denials and timely payment. The major headwinds that the organization continues to face are limited increases in revenue levels and ensuring the organization receives the revenue and cash flow it's entitled to for services provided given the continued inflationary pressures on salary and other costs.

The results for the year ended June 30, 2024, include a \$234 million 340(b) Medicare Outpatient Underpayment Remediation settlement from the Centers for Medicare and Medicaid Services ("CMS") related to underpayments in prior years and \$34 million of Employee Retention Credits ("ERC"), net under the Coronavirus Aid, Relief, and Economic Security Act ("CARES Act"), and the prior year results include \$254 million of CARES Act Provider Relief Funding ("CARES PRF") and net ERC of \$189 million.

Key Indicators Financial Summa	ary									
Years Ended June 30,										
(\$ in millions)	2	2024	2	024*	, ,	2023	2	2023*	Cha	nge**
	Re	As corded	Ad	As ljusted	Re	As corded	A	As djus ted	Ad	As justed parison
EBITDA	\$	1,573	\$	1,279	\$	698	\$	748	\$	531
Margin %		4.2%		3.5%		2.0%		2.2%		1.3%
Operating loss	\$	(581)	\$	(875)	\$	(1,266)	\$	(1,216)	\$	341
Margin %		(1.5%)		(2.4%)		(3.7%)		(3.6%)		1.2%
Excess (deficit) of revenues										
over expenses	\$	797	\$	503	\$	(132)	\$	(82)	\$	585
Margin %		2.0%		1.3%		(0.4%)		(0.2%)		1.5%

* Adjusted to normalize the California Provider Fee Program net income.

** Comparing June 30, 2024, as adjusted to the prior year as adjusted.

Acquisitions, Affiliations and Divestitures

In February 2024, CommonSpirit entered into an agreement to transfer two hospitals, along with associated clinics in San Francisco, to The University of California - San Francisco Health. As of June 30, 2024, the associated assets and liabilities are classified as held for sale, within other current assets and other accrued liabilities – current, respectively, in the consolidated balance sheets. The operations of the facilities held for sale are not material to the consolidated statement of operations and changes in net assets. The transfer was finalized in August 2024.

In August 2023, CommonSpirit and AdventHealth effected an agreement to transition to direct management of their respective care sites that comprised Centura Health (the "Transition"), with CommonSpirit directly operating and managing its hospitals and affiliated clinics in Colorado, western Kansas, and Utah, and AdventHealth directly operating and managing its Adventist hospitals and their affiliated clinics in Colorado. The Transition did not have a material effect on the financial condition or operations of CommonSpirit, taken as a whole.

In May 2023, CommonSpirit acquired substantially all of the assets of a regional health system, including five hospitals, over 40 clinics, and other ambulatory services in Utah for total consideration of \$705 million and initiation of a 15-year master lease agreement for real property on which the primary health care facilities are located, with minimum annual payments of approximately \$95 million. The facilities acquired support the mission and strategy to better serve the health care needs of the communities in Utah.

In September 2022, CommonSpirit sold the facilities and assets of MercyOne, a regional health system in Iowa, to Trinity Health for a gross purchase price of \$613 million. MercyOne had operated under a JOA between Trinity Health and CommonSpirit.

Same-store results reported herein exclude the impact of the Utah transaction, the divestiture of MercyOne, and the San Francisco hospitals that are held for sale as noted above.

California Provider Fee Program

In September 2022, CMS approved the State Plan Amendment ("SPA") and allocation model previously submitted by the State of California for the 12-month provider fee program beginning January 1, 2022. With the culmination of the program as of December 31, 2022, the State of California submitted a SPA to CMS for approval of a new 24-month provider fee program beginning January 1, 2023. CMS approval of the new program was received in December 2023. As such, during the year ended June 30, 2024, CommonSpirit recognized provider fee net income from continuing operations of \$911 million (\$617 million related to the year ended June 30, 2023). CommonSpirit recorded \$488 million in net provider fee income during the year ended June 30, 2023. As a result of the CMS approval timing, EBITDA, operating revenues, and expenses for the years ended June 30, 2024 and 2023, have been adjusted where indicated in this report to normalize the California provider fee program revenue and expenses as though CMS approval had occurred as of January 1st.

Following is a summary of the impact of normalizing provider fee net income:

California Provider Fee Program						
	Ŋ	lears Ende	ed Jun	e 30,		
(\$ in millions)		2024	2023		Change	
California Provider Fee as Recorded						
Net patient and premium revenues	\$	1,776	\$	939	\$	837
Operating expenses		865		451		414
Provider Fee net income	\$	911	\$	488	\$	423
Normalized California Provider Fee						
Net patient and premium revenues	\$	1,210	\$	1,036	\$	174
Operating expenses		593		498		95
Provider Fee net income	<u>\$</u>	617	\$	538	\$	79
Impact of Normalizing California Provider Fee						
Net patient and premium revenues	\$	(566)	\$	97	\$	(663)
Operating expenses		(272)		47		(319)
Provider Fee net income (loss)	\$	(294)	\$	50	\$	(344)

Cybersecurity Incident

On October 2, 2022, CommonSpirit experienced a ransomware attack ("the Cybersecurity Incident") that impacted certain of its IT systems. The Cybersecurity Incident had an estimated adverse financial impact of approximately \$160 million in fiscal year 2023, which included lost revenues from the associated business interruption, the costs incurred to remediate the issues and other related business expenses, and is exclusive of any potential insurance related recoveries. CommonSpirit's cyber insurers were immediately notified and CommonSpirit recorded insurance recoveries within unrestricted revenue of \$60 million during fiscal 2024. The insurance recovery process will continue through fiscal year 2025. CommonSpirit is unable to predict the final amount of insurance recoveries at this time.

On February 21, 2024, CommonSpirit received notice from UnitedHealth Group ("UHG") that UHG's subsidiary Optum Solutions ("Optum") shut down certain of its IT systems and various services after a cyberattack on the Change Healthcare platform. In response, UHG/Optum/Change Healthcare and CommonSpirit disconnected connectivity between their enterprises. The impact to revenue cycle and cash flows is not material to the consolidated financial statements taken as a whole.

Results of Operations

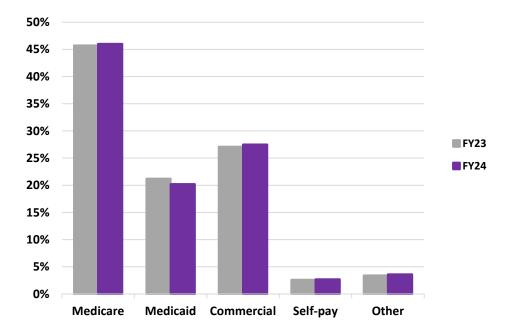
Operating Revenues and Volume Trends

Net patient and premium revenues increased \$3.6 billion, or 11.4% over the prior year for the year ended June 30, 2024. Normalizing the California provider fee revenues, net patient and premium revenue increased \$3.0 billion, or 9.3%. On a same-store basis, normalized net patient and premium revenues increased \$2.6 billion, or 8.1%, over the prior year. Same-store normalized net patient and premium revenue per adjusted admission increased 2.8% over the prior year. The increase is primarily due to improved volume levels and slight revenue yield improvements.

Volumes	Years Ended June 30,								
	2024	2023	Change	%					
A cute admissions	827,522	777,623	49,899	6.4%					
Adjusted admissions	1,721,437	1,614,547	106,890	6.6%					
Acute inpatient days	3,940,302	3,844,256	96,046	2.5%					
Adjusted patient days	8,563,179	8,365,957	197,222	2.4%					
Acute average length of stay	4.76	4.94	(0.18)	(3.6%)					
Outpatient visits	28,053,864	26,243,108	1,810,756	6.9%					
ED visits	4,036,258	3,881,046	155,212	4.0%					
Gross outpatient revenue as a % of									
total gross patient services revenue	51.8%	51.6%	0.2%	0.2%					

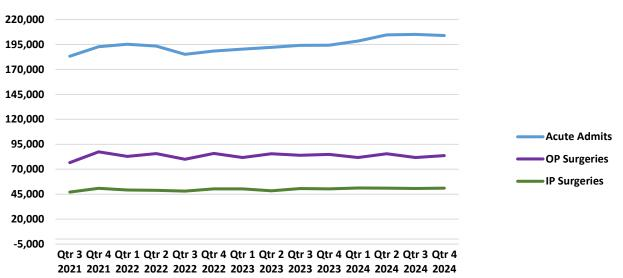
Same-Store Volumes								
	Years Ended June 30,							
	2024	2023	Change	%				
Acute admissions	811,947	770,893	41,054	5.3%				
Adjusted admissions	1,681,919	1,598,871	83,048	5.2%				
Acute inpatient days	3,878,262	3,809,713	68,549	1.8%				
Adjusted patient days	8,398,466	8,285,409	113,057	1.4%				
Acute average length of stay	4.78	4.94	(0.16)	(3.2%)				
Outpatient visits	27,663,275	25,871,771	1,791,504	6.9%				
ED visits	3,948,247	3,851,373	96,874	2.5%				
Gross outpatient revenue as a % of								
total gross patient services revenue	51.6%	51.6%	0.0%	0.0%				

Payor mix based on gross revenues for year ended June 30, 2024, has slightly improved compared to the prior year. The following chart represents the gross revenue payor mix for consolidated operations for years ended June 30, 2024 and 2023:



Gross Revenue Payor Mix

The following table is a summary of key volume metrics on a same-store basis:



Same-Store Volume Trend

All other operating revenues decreased \$175 million, or 7.9%, from the prior year for the year ended June 30, 2024. Same-store other operating revenues decreased \$216 million, or 9.6%, from the prior year, primarily due to CARES PRF grant revenue totaling \$254 million and net ERC funds of \$189 million recorded during the year ended June 30, 2023, partially offset by an increase in pharmaceutical, cafeteria and rental revenue.

Operating Revenues			Ve	ars Ende	l June	30.				
(\$ in millions)	, 1	2024	2024*		2023		2023*		Change**	
	Re	As ecorded	A	As djus ted	Re	As		As djus ted	As Adjus ted Comparis on	
Net patient and premium revenues	\$	35,469	\$	34,903	\$	31,828	\$	31,925	\$	2,978
All other operating revenues		2,048		2,048		2,223		2,223		(175)
Total operating revenues	\$	37,517	\$	36,951	\$	34,051	\$	34,148	\$	2,803

* Adjusted to normalize the California Provider Fee Program revenues.

** Comparing June 30, 2024, as adjusted to the prior year as adjusted.

Operating Revenues by Region

The following tables present operating revenues by region for the years ended June 30, 2024 and 2023. The results by region are presented consistent with the organization's recent consolidation of eight operating divisions into five regions, as shown below:

Operating Revenues By I	Region		X 7			20				
		Years Ended June 30,						~		
(\$ in millions)	2	024	2	024**	2	2023	20)23**	Char	ıge***
									1	As
		As		As		As		As	Adj	usted
	Re	corded	Adjusted		Recorded		Adjusted		Comparison	
Southern California	\$	7,784	\$	7,368	\$	6,854	\$	6,924	\$	444
Northern California		5,456		5,306		5,057		5,084		222
California		13,240		12,674		11,911		12,008		666
Southwest		4,574		4,574		4,424		4,424		150
Midwest		3,276		3,276		3,055		3,055		221
Central		7,850		7,850		7,479		7,479		371
Southeast		4,224		4,224		3,818		3,818		406
Texas		2,940		2,940		2,724		2,724		216
South		7,164		7,164		6,542		6,542		622
Mountain		3,757		3,757		3,086		3,086		671
Northwest		4,968		4,968		4,530		4,530		438
National Business Lines*		319		319		353		353		(34)
Others		34		34		140		140		(106)
Subtotal		37,332		36,766		34,041		34,138		2,628
Corporate Services		185		185		10		10		175
CommonSpirit Total	\$	37,517	\$	36,951	\$	34,051	\$	34,148	\$	2,803

* Includes Home Care and Senior Living Business Lines.

** Adjusted to normalize the California Provider Fee Program revenues.

*** Comparing June 30, 2024, as adjusted to the prior year as adjusted.


Following are the significant performance drivers related to operating revenues normalized for the California Provider Fee, for the year ended June 30, 2024, compared to the prior year:

- Mountain operating revenues increased \$671 million from the prior year, primarily due to the Utah transaction in May 2023, partially offset by CARES PRF and ERC funds recorded in the prior year, continued revenue yield challenges, and lower volumes with same-store adjusted admissions decreasing by 0.7%.
- California normalized operating revenues increased \$666 million from the prior year, primarily due to higher normalized provider fee revenue, the 340(b) CMS settlement, a 4.6% increase in adjusted admissions,

and higher Medicaid disproportionate share payments and cost report settlements, partially offset by CARES PRF and ERC funds recorded in the prior year and continued revenue yield challenges.

- South operating revenues increased \$622 million from the prior year, primarily due to higher volumes, with adjusted admissions increasing by 4.8% over the prior year, higher disproportionate share settlements, approval of the Kentucky provider fee program, and the 340(b) CMS settlement, partially offset by CARES PRF and ERC funds recorded in the prior year and continued revenue yield challenges.
- Northwest operating revenues increased \$438 million from the prior year, primarily due to a 10.3% increase in adjusted admissions and the 340(b) CMS settlement, FEMA grant revenue and a gain on sale of certain assets, partially offset by continued revenue yield challenges and CARES PRF and ERC funds recorded in the prior year.
- Central operating revenues increased \$371 million from the prior year, primarily due to a 5.6% increase in adjusted admissions, the 340(b) CMS settlement, higher surgical volumes, and higher revenue from interests in health-related activities, partially offset by CARES PRF and ERC funds recorded in the prior year.

The table below reflects the adjusted admissions reported growth and same-store growth (excluding the impact of the San Francisco hospitals held for sale and the Utah and Iowa transactions) as a percentage of prior year, for the year ended June 30, 2024:



Adjusted Admissions Growth

AA Reported Growth AA Same-Store Growth

Uncompensated Care *	Voor	e Fnd	ed June 3	•	
(\$ in millions)	2024				nange
Uncompensated Care:					
Charity care, at customary charges	\$ 2,169	\$	1,996	\$	173
Charity care, at cost, net	\$ 559	\$	503	\$	56
Charity care, at cost, as a percentage of total expenses	1.4%		1.4%		0.0%
Unpaid costs of Medicaid/Medi-Cal, net	\$ 1,413	\$	1,904	\$	(491)
Unpaid cost of Medicare, net	\$ 1,647	\$	2,086	\$	(439)
Net Community Benefit Expense:					
Total community service to the poor	\$ 143	\$	141	\$	2
Total benefits for the broader community	\$ 457	\$	419	\$	38
Total community benefits	\$ 2,574	\$	2,937	\$	(363)
Total community benefits including					
unpaid cost of Medicare	\$ 4,221	\$	5,023	\$	(802)
*Results are from all operations					

*Results are from all operations

Operating Expenses

Salaries and benefits increased \$1.1 billion, or 6.4%, over the prior year, for the year ended June 30, 2024. On a samestore basis, salaries and benefits increased \$1.0 billion, or 5.7%, over the prior year. The increase is primarily due to a 5.2% increase in same-store adjusted admissions and continued salary inflation costs, partially offset by FTE reductions implemented during fiscal year 2023. Salaries and benefits per adjusted admission on a same-store basis increased by 0.5%.

Supplies increased \$337 million, or 6.1%, during the year ended June 30, 2024, compared to the prior year. On a samestore basis, supplies increased \$278 million, or 5.1%, over the year. Supplies per adjusted admission on a same-store basis decreased 0.1% compared to the prior year. The decrease on a volume adjusted basis is primarily due to continued cost reduction efforts, partially offset by the inflationary impact on pharmaceuticals and surgical and medical supplies.

Purchased services and other increased \$791 million, or 8.0%, for the year ended June 30, 2024, compared to the prior year, when normalizing for the California provider fee program costs. On a normalized same-store basis, purchased services and other increased \$676 million, or 6.9%. Purchased services and other per adjusted admission on a same-store basis increased 1.6% compared to the prior year, primarily due to higher normalized provider fee expense, medical and professional fees, and hardware and software maintenance, partially offset by lower special charges.

Expense Management and Productivity				
	Y	ears End	ed June 3	0,
	2024	2024*	2023	2023*
	As Recorded	As Adjusted	As Recorded	As Adjusted
Expense Management:				
Supply expense as a % of net patient and premium revenue	16.4%	16.7%	17.2%	17.2%
Purchased services and other as a % of net patient and premium revenue	31.0%	30.7%	31.0%	31.1%
Capital expense as a % of net patient and premium revenue	6.1%	6.2%	6.2%	6.2%
Non-capital cost per adjusted admission	\$ 20,880	\$ 20,722	\$ 20,658	\$ 20,687
Productivity:				
Salaries, wages and benefits as a % of net patient and premium revenue	53.9%	54.8%	56.5%	56.3%
Number of FTEs	134,301	134,301	129,594	129,594
FTEs per adjusted admission	25.31	25.31	26.55	26.55

*Adjusted to normalize the California Provider Fee Program revenues and expense.

Same-Store Expense Management and Productivity				
	Y	ears Ende	ed June 3	0,
	2024	2024*	24* 2023	
	As Recorded	As Adjusted	As Recorded	As Adjusted
Expense Management:	Recorded	Aujusicu	Recorded	Aujusteu
Supply expense as a % of net patient and premium revenue	16.4%	16.7%	17.2%	17.2%
Purchased services and other as a % of net patient and premium revenue	31.0%	30.7%	31.0%	31.1%
Capital expense as a % of net patient and premium revenue	5.7%	5.8%	6.1%	6.1%
Non-capital cost per adjusted admission	\$ 21,031	\$ 20,869	\$ 20,688	\$ 20,716
Productivity:				
Salaries, wages and benefits as a % of net patient and premium revenue	54.2%	55.1%	56.5%	56.3%
Number of FTEs	132,115	132,115	128,384	128,384
FTEs per adjusted admission	25.91	25.91	26.64	26.64

*Adjusted to normalize the California Provider Fee Program revenues and expense.

Operating Expenses					
(\$ in millions)	2024	2024*	2023	2023*	Change**
	As Recorded	As Adjusted	As Recorded	As Adjusted	As Adjusted Comparison
Salaries and benefits	\$ 19,132	\$ 19,132	\$ 17,988	\$ 17,988	\$ 1,144
Supplies	5,827	5,827	5,490	5,490	337
Purchased services and other	10,985	10,713	9,875	9,922	791
Depreciation and amortization	1,458	1,458	1,410	1,410	48
Interest expense, net	696	696	554	554	142
Total operating expenses	\$ 38,098	\$ 37,826	\$ 35,317	\$ 35,364	\$ 2,462

* Adjusted to normalize the California Provider Fee Program expense.

** Comparing June 30, 2024, as adjusted to the prior year as adjusted.

Nonoperating Results

CommonSpirit recorded investment income, net, of \$1.5 billion during the year ended June 30, 2024, compared to \$1.0 billion during the prior year.

Income tax expense was \$35 million during the year ended June 30, 2024, compared to \$34 million during the prior year.

The change in market value and cash payments of interest rate swaps was a favorable result of \$40 million during the year ended June 30, 2024, compared to \$79 million in the prior year.

Net periodic postretirement costs amounted to \$140 million of expense during the year ended June 30, 2024, compared to \$61 million of income during the prior year.

Nonoperating Results						
	Y					
(\$ in millions)	2	2024 2023		2023		ange
Investment income, net	\$	1,508	\$	1,033	\$	475
Gain on early extinguishment of debt		8		-		8
Income tax expense		(35)		(34)		(1)
Change in fair value and cash payments of interest rate swaps		40		79		(39)
Other components of net periodic postretirement costs		(140)		61		(201)
Other		(3)		(5)		2
Total nonoperating income, net	\$	1,378	\$	1,134	\$	244

The detail of investment earnings is as follows:

Investment income, net						
	Ye	ars End	ed Ju	ne 30,		
(\$ in millions)	2()24	2	023	Ch	ange
Net realized gains on sale of securities	\$	420	\$	194	\$	226
Net unrealized gains on securities		841		637		204
Other, net of capitalized investment income		247		202		45
Total investment income, net	\$	1,508	\$	1,033	\$	475

The presentation of realized and unrealized gains and losses is determined based on the cost basis at the original acquisition date of the securities.

Balance Sheet Metrics

The following table provides key balance sheet metrics for CommonSpirit:

Key Balance Sheet Metrics				
(\$ in millions)	ine 30, 2024	ine 30, 2023	C	hange
Consolidated Balance Sheet Summary				
Total assets	\$ 54,734	\$ 51,872	\$	2,862
Total liabilities	\$ 32,482	\$ 30,733	\$	1,749
Total net assets	\$ 22,252	\$ 21,139	\$	1,113
Financial Position Ratios				
Unrestricted cash and investments	\$ 15,550	\$ 15,456	\$	94
Days cash on hand normalized	156	166		(10)
Total debt	\$ 18,803	\$ 18,360	\$	443
Debt to capitalization	48.4%	49.2%		(0.8%)

Liquidity

Unrestricted cash and investments were \$15.6 billion at June 30, 2024, and \$15.5 billion at June 30, 2023. CommonSpirit is actively monitoring liquidity given the operational disruption related to inflationary pressures, cash flow disruptions related to denials, timing related to employee retention credits, grant revenues, provider fee receipts and payments, and pending insurance proceeds related to the cybersecurity incident.

Liquidity and Capital Resources				
(\$ in millions)	ine 30, 2024	ine 30, 2023	Ch	nange
Cash	\$ 1,983	\$ 1,677	\$	306
Short-term investments	300	539		(239)
Long-term investments, excluding assets limited as to use	 13,267	 13,240		27
Total unrestricted cash and investments	\$ 15,550	\$ 15,456	\$	94

Capital Resources

Cash provided by operating activities totaled \$1.4 billion for the year ended June 30, 2024, compared to cash used of \$995 million for the prior year. Significant activity for the year ended June 30, 2024, includes the following:

- Investments increased \$9 million during the year ended June 30, 2024, compared to \$246 million during the prior year.
- Medicare advances withheld from Medicare fee-for-service payments were zero during the year ended June 30, 2024, compared to an \$807 million decrease for the prior year.
- Accounts receivable, net, increased \$507 million during the year ended June 30, 2024, compared to \$423 million for the prior year.
- Provider fee program net receivables increased \$140 million during the year ended June 30, 2024, compared to a \$121 million increase for the prior year.
- Other accrued liabilities increased \$393 million during the year ended June 30, 2024, compared to \$252 million for the prior year.
- Accrued salaries and benefits increased \$125 million during the year ended June 30, 2024, compared to a decrease of \$352 million during the prior year.
- Other current assets increased \$299 million during the year ended June 30, 2024, compared to \$328 million during the prior year.

Cash used in investing activities totaled \$1.3 billion for the year ended June 30, 2024, compared to \$1.4 billion during the prior year, primarily related to the following:

- Capital expenditures were \$1.3 billion during the year ended June 30, 2024 and 2023. Such capital expenditures primarily relate to growth in ambulatory and inpatient services, general maintenance of facilities, equipment and systems additions and replacements, and various other capital improvements.
- Proceeds from the sale of assets were \$73 million during the year ended June 30, 2024, compared to \$560 million during the prior year, primarily due to the Iowa transaction in the prior year.
- Business acquisitions were \$21 million during the year ended June 30, 2024 compared to \$706 million during the prior year. The prior year activity is primarily related to the Utah transactions and the acquisition of two facilities in Colorado.

- Cash distributions from health-related activities were \$125 million during the year ended June 30, 2024, compared to \$153 million during the prior year.
- Investments in health-related activities were \$186 million during the year ended June 30, 2024, compared to \$109 million during the prior year.

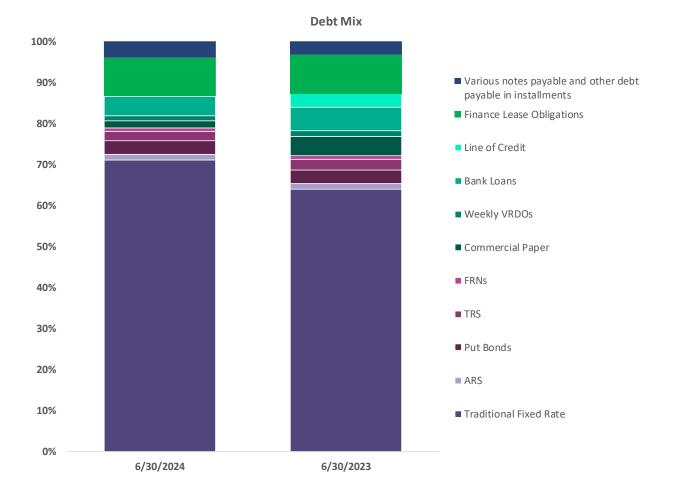
Cash provided by financing activities totaled \$210 million for the year ended June 30, 2024, compared to \$1.4 billion for the prior year, primarily due to the following:

- Net borrowings of debt were \$334 million during the year ended June 30, 2024, compared to \$1.5 billion during the prior year.
- Distributions to noncontrolling interests were \$192 million for the year ended June 30, 2024, compared to \$158 million during the prior year.

Debt Portfolio

The CommonSpirit Obligated Group represents approximately 88% of consolidated revenues of CommonSpirit as of June 30, 2024. The debt portfolio remains well diversified, with a high proportion of long-term fixed rate debt providing stability.

The chart below depicts CommonSpirit's debt mix as of June 30, 2024, as compared to June 30, 2023:



Strategic Focus and Priorities

In FY22, CommonSpirit launched CommonSpirit 2026, the ministry's five-year strategic road map. This framework effectively aligned all of CommonSpirit's mid- and long-range initiatives and workstreams, and their associated metrics, under three major pillars: Our People, Our Excellence and Our Future. CommonSpirit has been executing on these pillars and has achieved significant progress to date, with many initiatives already incorporated into the system's daily work.

With the leadership team complete and several new executive leaders now on board at CommonSpirit, under the leadership of CEO Wright Lassiter III, the organization's efforts related to CommonSpirit 2026 have been infused with fresh perspectives and new strategies. Consistent with priorities identified for fiscal year 2024, the executive leadership team has framed priorities for the upcoming fiscal year 2025 that build on the CommonSpirit 2026 road map, shifting and elevating a few of the priorities to address the challenges ahead of CommonSpirit. These five areas have been identified to drive improvement in the next 12-18 months, to ensure the long-term financial sustainability of the ministry, finish out the 2026 strategic roadmap, and set the foundation for launching into a new strategic plan for CommonSpirit the following year:

- Achieve a unified ministry, by defining a unified culture, brand and operations, aligning approaches to increase efficiency and leverage scale;
- Ensure we are paid for the care we provide, through heightened work with payors and revenue cycle partners;
- Transform our portfolio through continued diversification in non-acute verticals, strategic capital deployment and other potential portfolio adjustments;
- Drive organic growth through network integrity and access with the expansion of access points as well as better care coordination to facilitate consumers' utilization of our care networks; and
- Launch a new digital consumer experience to enable increased access to care for those we serve.

Recent Accomplishments

Our People: At its core, this strategic pillar calls for the creation of an environment, culture, and programs that allow our people to flourish while answering their calling to care. To date, CommonSpirit has:

- Improved its ministry-wide Employee Engagement scores year-over-year (including Overall Employee Engagement, Resilience and Culture of Safety);
- Developed and offered a robust set of well-being benefits to all of its employees, including comprehensive mental health resources, financial planning resources, and an award-winning communications campaign;
- Sharpened its focus on employee retention by effectively addressing market-specific retention trends;
- Expanded its already successful National Nurse Residency ("NNRP") and Nurse Fellowship programs to more markets, growing to over 60 sites (as of June 30, 2024) with over 1,000 nurse residents enrolled. To date, the NNRP retention rate is 93%. CommonSpirit is expanding this to social work fellowships and specialty tracks such as neonatal intensive care unit ("ICU"), perinatal, pediatrics / pediatrics ICU, and behavioral health;
- With approximately 3,000 resident and fellow physician trainees, CommonSpirit and its affiliated academic partners comprise one of the nation's largest graduate medical education enterprises. Through our academic partnerships with Baylor College of Medicine, Creighton University School of Medicine, and Morehouse School of Medicine, CommonSpirit is committed to training a workforce of capable, socially-responsible and culturally competent physicians to function with excellence across clinical environments.
- The next level of improvement must come from transformative care models and tech-enabled services and care. Given CommonSpirit's size, the first steps include scaling our resilience, training, and residency programs across the System. This work is well underway and the next stage is to leverage technology and innovation to change and augment how we deliver care.

Our Excellence: This strategic pillar affirms the need for the ministry's clinical, operational, and financial initiatives to generate consistent delivery of exceptional, whole-person care, while embracing the needs and circumstances of the diverse communities we serve. Recent actions and accomplishments include:

- One CommonSpirit: This defines our strategic imperative to rapidly complete the integration of all aspects of our ministry clinical, operational, and technological across our entire footprint while aligning our geographic markets. It requires us to further centralize or standardize processes to ensure the delivery of a consistently superior patient experience, while maintaining exceptional clinical standards. It also includes evolving the design and operating model of CommonSpirit, as well as cultivating a consistent identity and culture. Under the banner of *One CommonSpirit*, the following milestones have been reached:
 - **Refining the Operating Model:** Management consolidated eight operating divisions into five regions (California, Central, Mountain, Northwest, and South), taking a more market-based approach to enhance efficiency, further reduce overhead, and implement standardized leadership structures for the operating regions. The goal is to better leverage CommonSpirit's systemness and economies of scale nationally, yet execute on strategies locally. The operating model changes being implemented create clarity around decision rights and accountabilities for how CommonSpirit operates nationally and regionally, improving effectiveness as a system.
 - Information Technology ("IT") Roadmap: Under the leadership of CommonSpirit's Chief Information Officer, a comprehensive, multi-year new IT Roadmap was developed to facilitate efficiencies, streamline and reduce redundant technologies, generate economies of scale and enhance system capabilities. The roadmap identifies opportunities to lower costs over the long term, improve clinical and operational challenges, reduce staff and clinician burnout, and standardize clinical platforms. One major pillar of this work includes standardization to a single electronic health record ("EHR") system. The first Go-Live with the new standard across CommonSpirit will be in CommonSpirit's South Region in June 2025.
 - Investments are also being made in data analytics, consumer engagement, quality, artificial intelligence ("AI"), and cybersecurity. Examples of how CommonSpirit is deploying AI under established governance oversight frameworks include integrating AI into our sepsis monitoring protocols and identifying potential stroke patients:
 - Since the sepsis program's inception in 2015, CommonSpirit has actively monitored approximately 20 million patients for sepsis resulting in reductions in sepsis mortality, saving lives and reducing time spent in the ICU.
 - CommonSpirit has used AI to identify potential stroke patients, resulting in critical time saved in stroke cases, reductions in length of stay for stroke patients and disability caused by stroke.
- Financial Sustainability: Maintaining financial strength is a critical component of excellence and supports the ministry's achievement of its strategic objectives. Some of the areas that CommonSpirit continues to build on to drive improved performance are through revenue and cost levers, as well as work to transform and enhance the portfolio.
 - One of the most critical levers is to receive the revenue and cash flow CommonSpirit is entitled to
 for services provided. We are focused on improving our revenue cycle function; clinical denials,
 clinical documentation, underpayment review, patient collections at the service site, outsourcing
 additional accounts to specialized vendors, and revenue cycle performance with our partners. The
 dynamics of payor-provider relationships also have to change. This includes being paid
 appropriately based on contracts CommonSpirit has in place, taking a firm stance on contract
 renewals so payors absorb a share of inflation, and the process and terms are improved so providers
 get paid for the care they deliver.
 - In terms of volume growth, better utilizing the costly physical and people resources CommonSpirit already has is the most efficient way to grow. CommonSpirit's Patient Connection Centers ("PCC"), which are discussed further below, use efficient resources to improve patient access and physician productivity, and our network integrity tools help improve care continuity within our network.

• While CommonSpirit achieved its original goal of \$2 billion in synergies, in light of continued inflationary and revenue pressures, the organization has identified a range of initiatives to further address and improve operating performance beyond 2024, including supply chain, pharmacy, payor contracting and adherence, purchased services, overhead functions, ancillary services, and a range of other areas.

Our Future: This pillar defines the initiatives and workstreams needed to bridge the gaps between CommonSpirit's current state and the delivery system of the future, to create a seamless, convenient, high-quality and effective patient experience. Highlights here include focusing on personalized experiences for our patients, increasing access, optimizing our diverse portfolio, integrating across the care continuum, and appropriately scaling value-based care arrangements. Some highlights of this work include:

- O Portfolio Assessment and Management: CommonSpirit is enhancing its portfolio analysis to focus on market essentiality in evaluating its portfolio of health care markets. This includes assessing each market's current position and market potential, defining market-based strategies, and aligning and prioritizing our capital investments for maximum impact. Although not the primary intent, this may result in acquisitions and divestitures where appropriate. Examples of recent actions include the acquisition of the Holy Cross facilities in Utah in May 2023 and the transfer of ownership of its San Francisco facilities to University of California, San Francisco, a transaction that closed on August 1, 2024.
- Essentiality in Key Markets: Aligned with the portfolio work, CommonSpirit is focused on the needs and opportunities in each of our regions and markets and in most cases, addressing this through further development of our integrated delivery networks ("IDNs"), with a goal of increased access, capacity, and sustainable growth, improved market share, and financial improvement. Some initiatives in this area include:
 - **Improved Network Integrity and Growth:** CommonSpirit is enhancing efforts to track care continuity and enhance practice patterns, to ensure we are serving our patients in-network, and implementing solutions unique to each market when necessary. These efforts are enhanced by tools that provide consistent, detailed analysis and trending of data to assess continuity of care and network integrity, Patient Connection Centers and digital front door enhancements, and improved use of our electronic health records to facilitate referrals and follow up care. To date, all of CommonSpirit's markets are using a range of these tools and results are provided and tracked on a quarterly basis.
 - **Enhancing the Continuum of Care and Focused Ambulatory Development**: CommonSpirit's goal is to seamlessly care for patients across all care settings, either at an individual care setting or by managing a patient's journey across multiple settings. In addition to the horizontal alignment around markets and geographies, CommonSpirit is focusing time and effort on aligning the portfolio vertically across a range of pre- and post-acute services. CommonSpirit continues to expand our ambulatory and virtual care points and enhance connections across the continuum of care. As clinical innovation drives the continued transition of a range of traditionally acute-care services to lower acuity settings, we are expanding ambulatory care capacity. During fiscal year 2024, CommonSpirit added 56 new ambulatory care sites, including primary care and specialty care clinics, outreach clinics, home health, labs, an ambulatory surgery center, a physical therapy clinic and an acute care hospital. Additionally, CommonSpirit has new partnerships with LifePoint for acute behavioral and rehabilitation services with two new sites underway in Houston and Tennessee and two additional sites to be announced within the year. CommonSpirit is also focused on its Home Health and Senior Living services where work is underway to better align with and support our markets' needs for the full continuum of care to best transition and serve our patients in the most appropriate care settings.
 - Innovative Partnerships Advance the Care Continuum: CommonSpirit has a range of partnerships in areas such as novel care models in primary care, behavioral health, micro hospitals, hospitals at home, and other care models. New areas of focus include real time durable medical equipment ordering to reduce patient wait times and lower length of stay, and a new Generative AI partnership focused on leveraging data to create a more efficient supply chain. CommonSpirit supports diversification through a successful co-investment program where we may invest alongside leading venture firms in the companies we are partnering with. This program has had very strong results and has generated financial and operational returns.

- Aligning Services to Deliver a Differentiated Consumer Experience: CommonSpirit is further aligning our services to meet and exceed consumers' evolving expectations. Initiatives underway include those to provide "one digital front door" to our services, which provides a consistent landing page with search and scheduling features across all of our regions. In addition to CommonSpirit's patient connection centers, which help connect patients to their providers through a single point of access, in April 2024, CommonSpirit launched the first phase of its Consumer Digital Experience on CommonSpirit.org that provides an integrated, consistent engine, one scheduling platform and the first ministry-wide Find a Doctor and Find a Location service, offering an intuitive way to compare and find the right provider and book an appointment with ease. As of June 2024, we've launched enhanced online scheduling for our employed physicians and advanced practice providers in California, Arizona and Nevada. The next phase in this milestone achievement involves integrating all market-based sites onto the platform.
- O CommonSpirit's Clinical Care Base (aka Command Centers) are another example of scaling resources, including innovative virtual hospital programs in the Puget Sound market and Virtual Hospital Care Across the Continuum in Arizona Care Base operations. For the period of July 1, 2023, through June 30, 2024, these programs provide integrated care, in-home monitoring, virtual visits, cardiac monitoring, virtual companions, or a virtual ICU to partner with bedside teams, hospitalist services supporting hospitals, consulting nurses, or a contact center supporting inpatient and outpatient sites, and after hour nurse triage. The results for virtual care were approximately \$38 million in savings from operating costs, efficiency in processes, and improved patient metrics such as patient safety with over 2.3 million hours monitored and the prevention of nearly 138,000 patient adverse events.

The specific initiatives and focus areas around the CommonSpirit 2026 strategic road map are expected to evolve further over time, as industry dynamics shift and the new leadership team refines its approaches and priorities. Updates to these priorities and specific accomplishments will continue to be highlighted in these quarterly reports as appropriate.

Exhibit I

Audited Consolidated Financial Statements For the Years Ended June 30, 2024 and 2023

(Attached)

Consolidated Financial Statements as of and for the Years Ended June 30, 2024 and 2023 With Report of Independent Auditors

TABLE OF CONTENTS

REPORT OF INDEPENDENT AUDITORS	1-2
CONSOLIDATED FINANCIAL STATEMENTS AS OF AND FOR THE YEARS ENDED JUNE 30, 2024 AND 2023:	
Consolidated Balance Sheets	3-4
Consolidated Statements of Operations and Changes in Net Assets	5-6
Consolidated Statements of Cash Flows	7-8
Notes to Consolidated Financial Statements	9-41



Ernst & Young LLP One Victory Park Suite 2000 2323 Victory Avenue Dallas, TX 75219 Tel: +1 214 969 8000 Fax: +1 214 969 8587 ey.com

Report of Independent Auditors

The Board of Stewardship Trustees CommonSpirit Health

Opinion

We have audited the consolidated financial statements of CommonSpirit Health (CommonSpirit), which comprise the consolidated balance sheets as of June 30, 2024 and 2023, and the related consolidated statements of operations and changes in net assets and cash flows for the years then ended, and the related notes (collectively referred to as the "financial statements").

In our opinion, the accompanying financial statements present fairly, in all material respects, the financial position of CommonSpirit at June 30, 2024 and 2023, and the results of its operations and its cash flows for the years then ended in accordance with accounting principles generally accepted in the United States of America.

Basis for Opinion

We conducted our audits in accordance with auditing standards generally accepted in the United States of America (GAAS). Our responsibilities under those standards are further described in the Auditor's Responsibilities for the Audit of the Financial Statements section of our report. We are required to be independent of CommonSpirit and to meet our other ethical responsibilities in accordance with the relevant ethical requirements relating to our audits. We believe that the audit evidence we have obtained is sufficient and appropriate to provide a basis for our audit opinion.

Responsibilities of Management for the Financial Statements

Management is responsible for the preparation and fair presentation of the financial statements in accordance with accounting principles generally accepted in the United States of America, and for the design, implementation, and maintenance of internal control relevant to the preparation and fair presentation of financial statements that are free of material misstatement, whether due to fraud or error.

In preparing the financial statements, management is required to evaluate whether there are conditions or events, considered in the aggregate, that raise substantial doubt about CommonSpirit's ability to continue as a going concern for one year after the date that the financial statements are issued.

Auditor's Responsibilities for the Audit of the Financial Statements

Our objectives are to obtain reasonable assurance about whether the financial statements as a whole are free of material misstatement, whether due to fraud or error, and to issue an auditor's report that includes our opinion. Reasonable assurance is a high level of assurance but is not absolute assurance and therefore is not a guarantee that an audit conducted in accordance with GAAS will always detect a material misstatement when it exists. The risk of not detecting a material misstatement resulting from fraud is higher than for one



resulting from error, as fraud may involve collusion, forgery, intentional omissions, misrepresentations, or the override of internal control. Misstatements are considered material if there is a substantial likelihood that, individually or in the aggregate, they would influence the judgment made by a reasonable user based on the financial statements.

In performing an audit in accordance with GAAS, we:

- Exercise professional judgment and maintain professional skepticism throughout the audit.
- Identify and assess the risks of material misstatement of the financial statements, whether due to fraud or error, and design and perform audit procedures responsive to those risks. Such procedures include examining, on a test basis, evidence regarding the amounts and disclosures in the financial statements.
- Obtain an understanding of internal control relevant to the audit in order to design audit procedures that are appropriate in the circumstances, but not for the purpose of expressing an opinion on the effectiveness of CommonSpirit's internal control. Accordingly, no such opinion is expressed.
- Evaluate the appropriateness of accounting policies used and the reasonableness of significant accounting estimates made by management, as well as evaluate the overall presentation of the financial statements.
- Conclude whether, in our judgment, there are conditions or events, considered in the aggregate, that raise substantial doubt about CommonSpirit's ability to continue as a going concern for a reasonable period of time.

We are required to communicate with those charged with governance regarding, among other matters, the planned scope and timing of the audit, significant audit findings, and certain internal control-related matters that we identified during the audit.

Other Information

Management is responsible for the other information. The other information comprises the Management Discussion and Analysis of Financial Condition and Results of Operations but does not include the financial statements and our auditor's report thereon. Our opinion on the financial statements does not cover the other information, and we do not express an opinion or any form of assurance thereon.

In connection with our audit of the financial statements, our responsibility is to read the other information and consider whether a material inconsistency exists between the other information and the financial statements, or the other information otherwise appears to be materially misstated. If, based on the work performed, we conclude that an uncorrected material misstatement of the other information exists, we are required to describe it in our report.

Ernst + Young LLP

September 25, 2024

CONSOLIDATED BALANCE SHEETS JUNE 30, 2024 AND 2023 (in millions)

Assets	2024			2023
Current assets:				
Cash and cash equivalents	\$	1,983	\$	1,677
Short-term investments		300		539
Patient accounts receivable, net		5,407		4,899
Provider fee receivable		1,189		674
Other current assets		3,534		2,733
Total current assets		12,413		10,522
Long-term investments		16,879		16,483
Property and equipment, net		17,165		17,189
Right-of-use operating lease assets		1,687		1,676
Ownership interests in health-related activities		3,228		3,114
Other long-term assets, net		3,362		2,888
Total assets	\$	54,734	\$	51,872

(Continued)

CONSOLIDATED BALANCE SHEETS JUNE 30, 2024 AND 2023 (in millions)

Liabilities and Net Assets	2024		2024 2	
Current liabilities:				
Current portion of long-term debt	\$	1,006	\$	1,966
Demand bonds subject to short-term liquidity arrangements		247		247
Accounts payable		1,456		1,342
Accrued salaries and benefits		1,688		1,512
Provider fee payable		643		268
Other accrued liabilities - current		4,352		3,473
Total current liabilities		9,392		8,808
Other liabilities - long-term:				
Self-insured reserves and claims - long-term		1,169		1,138
Pension and other postretirement benefit liabilities		1,991		2,255
Derivative instruments, net		70		77
Operating lease liabilities		1,582		1,586
Other accrued liabilities - long-term		728		722
Total other liabilities - long-term		5,540		5,778
Long-term debt, net of current portion		17,550		16,147
Total liabilities		32,482		30,733
Net assets:				
Without donor restrictions - attributable to CommonSpirit Health		20,043		18,960
Without donor restrictions - noncontrolling interests		1,012		1,062
With donor restrictions		1,197		1,117
Total net assets		22,252		21,139
Total liabilities and net assets	\$	54,734	\$	51,872

See notes to consolidated financial statements.

CONSOLIDATED STATEMENTS OF OPERATIONS AND CHANGES IN NET ASSETS YEARS ENDED JUNE 30, 2024 AND 2023 (in millions)

	2024		2024		2023	
Operating revenues:						
Net patient revenue	\$	33,960	\$	30,435		
Premium revenue		1,509		1,393		
Revenue from health-related activities, net		215		203		
Other operating revenue		1,757		1,939		
Contributions		76		81		
Total operating revenues		37,517		34,051		
Operating expenses:						
Salaries and benefits		19,132		17,988		
Supplies		5,827		5,490		
Purchased services and other		10,985		9,875		
Depreciation and amortization		1,458		1,410		
Interest expense, net		696		554		
Total operating expenses		38,098		35,317		
Operating loss		(581)		(1,266)		
Nonoperating income:						
Investment income, net		1,508		1,033		
Gain on early extinguishment of debt		8		-		
Income tax expense		(35)		(34)		
Change in fair value and cash payments of interest rate swaps		40		79		
Other components of net periodic postretirement costs		(140)		61		
Other		(3)		(5)		
Total nonoperating income, net		1,378		1,134		
Excess (deficit) of revenues over expenses	\$	797	\$	(132)		
Less excess of revenues over expenses attributable to						
noncontrolling interests		116		55		
Excess (deficit) of revenues over expenses attributable to						
CommonSpirit Health	\$	681	\$	(187)		
			(

(Continued)

CONSOLIDATED STATEMENTS OF OPERATIONS AND CHANGES IN NET ASSETS YEARS ENDED JUNE 30, 2024 AND 2023 (in millions)

	Without Donor Restrictions						
	Com	ibutable to monSpirit Health	Noncontrolling		1	With Donor trictions	Total Net Assets
Balance, June 30, 2022	\$	18,808	\$	1,079	\$	1,142	\$21,029
Excess (deficit) of revenue over expenses		(187)		55		-	(132)
Contributions		-		-		122	122
Net assets released from restrictions for capital		50		-		(50)	-
Net assets released from restrictions for operations and other		-		-		(68)	(68)
Change in funded status of pension and other							
postretirement benefit plans		452		-		-	452
Other		(163)		(72)		(29)	(264)
Increase (decrease) in net assets		152		(17)		(25)	110
Balance, June 30, 2023	\$	18,960	\$	1,062	\$	1,117	\$21,139
Excess of revenue over expenses		681		116		-	797
Contributions		-		-		143	143
Net assets released from restrictions for capital		52		-		(52)	-
Net assets released from restrictions for operation	ıs						
and other		-		-		(96)	(96)
Change in funded status of pension and other							
postretirement benefit plans		618		-		-	618
Other		(268)		(166)		85	(349)
Increase (decrease) in net assets		1,083		(50)		80	1,113
Balance, June 30, 2024	\$	20,043	\$	1,012	\$	1,197	\$22,252

See notes to consolidated financial statements.

CONSOLIDATED STATEMENTS OF CASH FLOWS YEARS ENDED JUNE 30, 2024 AND 2023 (in millions)

	2024		2023	
Cash flows from operating activities:				
Change in net assets	\$	1,113	\$	110
Adjustments to reconcile change in net assets to cash provided by (used in)				
operating activities:				
Gain on early extinguishment of debt		(8)		-
Depreciation and amortization		1,458		1,410
Changes in equity of health-related entities		(248)		(267)
Asset impairment of assets held for sale		180		-
Net gain on sales of assets and investments in unconsolidated organizations		(39)		-
Change in fair value of swaps		(38)		(99)
Change in funded status of pension and other postretirement benefit plans		(618)		(452)
Changes in certain assets and liabilities:				
Accounts receivable, net		(507)		(423)
Other current assets		(299)		(328)
Changes in broker receivables/payables for unsettled investment trades		(51)		68
Provider fee assets and liabilities		(140)		(121)
Accounts payable		105		(120)
Accrued salaries and benefits		125		(352)
Medicare advances		-		(807)
Other accrued liabilities		393		252
Self-insured reserves and claims - long-term		(34)		(10)
Other, net		(1)		390
Cash provided by (used in) operating activities				
before net change in investments		1,391		(749)
Net increase in investments		(9)		(246)
Cash provided by (used in) operating activities		1,382		(995)

(Continued)

CONSOLIDATED STATEMENTS OF CASH FLOWS YEARS ENDED JUNE 30, 2024 AND 2023 (in millions)

	2	024	2023
Cash flows from investing activities:			
Purchases of property and equipment	\$	(1,270)	\$ (1,288)
Investments in health-related activities		(186)	(109)
Business acquisitions, net of cash acquired		(21)	(706)
Proceeds from asset sales		73	560
Cash distributions from health-related activities		125	153
Other, net		(7)	 21
Cash used in investing activities		(1,286)	 (1,369)
Cash flows from financing activities:			
Borrowings		4,350	2,717
Repayments		(4,016)	(1,198)
Swaps cash collateral received		27	25
Distributions to noncontrolling interests		(192)	(158)
Contribution by noncontrolling interests		33	63
Other		8	 -
Cash provided by financing activities		210	 1,449
Net increase (decrease) in cash and cash equivalents		306	(915)
Cash and cash equivalents at beginning of year		1,677	2,592
Cash and cash equivalents at end of year	<u>\$</u>	1,983	\$ 1,677
Supplemental disclosures of cash flow information:			
Cash paid for interest, net of capitalized interest	\$	667	\$ 568
Supplemental schedule of noncash investing and financing activities:			
Property and equipment acquired through finance lease or note payable	\$	140	\$ 1,454
Investments in health-related activities	\$	134	\$ 76
Accrued purchases of property and equipment	\$	152	\$ 99

See notes to consolidated financial statements.

NOTES TO CONSOLIDATED FINANCIAL STATEMENTS YEARS ENDED JUNE 30, 2024 AND 2023

1. ORGANIZATION

CommonSpirit Health is a Colorado nonprofit public benefit corporation exempt from federal and state income taxes. CommonSpirit Health is a Catholic health care system sponsored by the public juridic person, Catholic Health Care Federation.

CommonSpirit Health owns and operates health care facilities in 24 states and is the sole corporate member (parent corporation) of other primarily nonprofit corporations. CommonSpirit Health and substantially all of its direct affiliates and subsidiaries have been granted exemptions from federal income tax as charitable organizations under Section 501(c)(3) of the Internal Revenue Code. As of September 25, 2024, CommonSpirit Health is comprised of approximately 2,300 care sites, consisting of 137 hospitals, including academic health centers, major teaching hospitals, and critical access facilities, community health services organizations, accredited nursing colleges, home health agencies, living communities, a medical foundation and other affiliated medical groups, and other facilities and services that span the inpatient and outpatient continuum of care. An additional 21 hospitals are operated through unconsolidated joint ventures. CommonSpirit Health also has offshore and onshore captive insurance companies. The accompanying consolidated financial statements include CommonSpirit Health and its direct affiliates and subsidiaries (together, "CommonSpirit").

2. SUMMARY OF SIGNIFICANT ACCOUNTING POLICIES

Basis of Presentation – The accompanying consolidated financial statements of CommonSpirit were prepared in accordance with accounting principles generally accepted in the United States of America ("U.S. GAAP") and include the accounts of all wholly-owned affiliates and affiliates over which CommonSpirit exercises control or has a controlling financial interest, after elimination of intercompany transactions and balances.

Reclassifications – Certain reclassifications and changes in presentation were made in the 2023 consolidated financial statements to conform to the 2024 presentation. These changes include classification of amounts within the balance sheet, including provider fee receivable, provider fee payable, other long-term assets, net and other long term accrued liabilities, within the consolidated statement of operations and change in net assets, and within the statement of cash flows. These changes in presentation made are not material to the consolidated financial statements.

Use of Estimates – The preparation of financial statements in conformity with U.S. GAAP requires management to make estimates and assumptions that affect the reported amounts of assets and liabilities and disclosure of contingent assets and liabilities at the date of the financial statements and the reported amounts of revenues and expenses during the reporting period. CommonSpirit considers critical accounting policies to be those that require more significant judgments and estimates in the preparation of its consolidated financial statements, including the following: recognition of net patient revenue, which includes contractual discounts and adjustments; price concessions and charity care; other operating revenues; fair value of acquired assets and goodwill; reserves for self-insured workers' compensation and professional and general liabilities. Management bases its estimates on historical experience and various other assumptions that it believes are reasonable under the particular circumstances. Actual results could differ from those estimates.

Cash and Cash Equivalents – Cash and cash equivalents consist primarily of cash and liquid marketable securities with an original maturity of three months or less.

Inventories – Inventories, primarily consisting of pharmacy drugs and medical and surgical supplies, are stated at the lower of cost or net realizable value, determined using the first-in, first-out method. Inventories are recorded in other current assets in the accompanying consolidated balance sheets. See Note 6.

Broker Receivables and Payables for Unsettled Investment Trades – CommonSpirit accounts for its investments on a trade date basis. Amounts due to/from brokers for investment activity represent transactions that have been initiated prior to the consolidated balance sheet date, but are formally settled subsequent to the consolidated balance sheet date. These balances are recorded within other current assets and other accrued liabilities - current, respectively. See Notes 6 and 12.

Assets and Liabilities Held for Sale – Assets and liabilities held for sale represent assets and liabilities that are expected to be sold within one year. A group of assets and liabilities expected to be sold within one year is classified as held for sale if it meets certain criteria. The assets and liabilities held for sale are measured at the lower of carrying value or fair value less cost to sell. Such valuations include estimates of fair values generally based upon firm offers, discounted cash flows and incremental direct costs to transact a sale (Level 2 and Level 3 inputs). These balances are recorded within other current assets and other accrued liabilities - current, respectively. See Notes 3, 6 and 12.

Investments and Investment Income – Short-term investments consist of investments with an original maturity of more than three months up to one year. Long-term investments consist of investments with original maturities greater than one year.

The CommonSpirit Board of Stewardship Trustees Investment Committee establishes guidelines for investment decisions. Within those guidelines, CommonSpirit invests in equity and debt securities which are measured at fair value and are classified as trading securities. Accordingly, unrealized gains and losses on marketable securities are recorded within excess (deficit) of revenues over expenses in the accompanying consolidated statements of operations and changes in net assets, and cash flows from the purchases and sales of marketable securities are reported as a component of operating activities in the accompanying consolidated statements of cash flows.

CommonSpirit also invests in alternative investments through limited partnerships. Alternative investments are comprised of private equity, real estate, hedge fund and other investment vehicles. CommonSpirit receives a proportionate share of the investment gains and losses of the partnerships. The limited partnerships generally contract with managers who have full discretionary authority over the investment decisions, within CommonSpirit's guidelines. These alternative investment vehicles invest in equity securities, fixed income securities, currencies, real estate, private equities, hedge funds, and derivatives.

CommonSpirit accounts for its ownership interests in these alternative investments under the equity method, the value of which is based on the net asset value ("NAV") practical expedient and is determined using investment valuations provided by the external investment managers, fund managers or general partners.

Alternative investments generally are not marketable, and many alternative investments have underlying investments that may not have quoted market values. The estimated value of such investments is subject to uncertainty and could differ had a ready market existed. Such differences could be material. CommonSpirit's risk is limited to its capital investment in each investment and capital call commitments, as discussed in Note 8.

Investment income or loss is included in excess (deficit) of revenues over expenses unless the income or loss is restricted by donor or law. Income earned on tax-exempt borrowings for specific construction projects is offset against interest expense capitalized for such projects during construction.

Also recorded in investments are assets limited as to use set aside by CommonSpirit for future long-term purposes, including amounts held by trustees under bond indenture agreements, funds set aside for self-insurance programs, amounts contributed by donors with stipulated restrictions, and amounts held for mission and ministry purposes.

Liquidity – Cash and cash equivalents, short-term investments, patient and other accounts receivable, broker receivables, and provider fee receivables are the financial assets available to meet expected expenditure needs within the next year. Additionally, although intended to satisfy long-term obligations, management estimates that approximately 79.4% and 80.6% of the CommonSpirit Health Operating Investment Pool, LLC ("CSH OIP"), as stated as of June 30, 2024 and 2023, respectively, could be utilized within the next year, if needed. CommonSpirit also has credit facility programs, as described in Note 13, available to meet unanticipated liquidity needs.

Deferred Financing Costs and Original Issue Discounts/Premiums on Bond Indebtedness – CommonSpirit amortizes deferred financing costs and original issue discounts/premiums on bond indebtedness over the estimated average period the related bonds will be outstanding, which approximates the effective interest method. Both deferred financing costs and original issue discounts/premiums are recorded with the related debt.

Property and Equipment – Property and equipment are stated at cost if purchased and at fair market value upon receipt if acquired through a business combination or donated, or upon the date of impairment, if impaired. Depreciation of property and equipment is recorded using the straight-line method. Amortization of finance lease assets is included in depreciation expense, over the shorter of the useful life of the asset or the lease term.

Estimated useful lives by major classification are as follows:

Land improvements	2 to 40 years
Buildings and improvements	5 to 65 years
Equipment	3 to 40 years
Software	3 to 10 years

Asset Impairment – CommonSpirit routinely evaluates the carrying value of its long-lived assets for impairment whenever events or changes in circumstances indicate that the carrying amount of the asset, or related group of assets, may not be recoverable from estimated future undiscounted cash flows generated by the underlying tangible assets. When the carrying value of an asset exceeds the estimated recoverability, an asset impairment charge is recognized. The impairment tests are based on financial projections prepared by management that incorporate anticipated results from programs and initiatives being implemented and market value assessments of the assets. If these projections are not met, or if negative trends occur that impact the future outlook, the value of the long-lived assets may be impaired.

Goodwill and indefinite-lived intangible assets are tested for impairment annually on various dates and when an event or circumstance indicates the value of the reporting unit or intangible asset may be impaired. CommonSpirit uses the income and market approaches to estimate the fair value of its reporting units and uses the income approach to estimate the fair value of its indefinite-lived intangible assets. If the carrying value exceeds the fair value, an impairment charge is recognized. See Note 11.

Fair Value of Financial Instruments – The carrying amounts reported in the accompanying consolidated balance sheets for assets and liabilities, such as cash and cash equivalents, patient accounts receivable, excess insurance receivables, community investment loans, broker receivables and payables for unsettled investment trades, accounts payable, and accrued expenses, approximate fair value due to the nature of these items. The fair value of investments is disclosed in Note 8.

Derivative Instruments – CommonSpirit utilizes derivative arrangements to manage interest costs and the risk associated with changing interest rates. CommonSpirit records derivative instruments in the accompanying consolidated balance sheets as either an asset or a liability measured at its fair value. See Notes 8 and 14.

CommonSpirit does not have derivative instruments that are designated as hedges. Interest cost and changes in fair value of derivative instruments are included in change in fair value and cash payments of interest rate swaps in nonoperating income (loss), net, in the accompanying consolidated statements of operations and changes in net assets.

Ownership Interests in Health-Related Activities – Generally, when the ownership interest in a health-related activity is more than 50% and CommonSpirit has a controlling interest, the ownership interest is consolidated, and a noncontrolling interest is recorded in net assets without donor restrictions. When the ownership interest is at least 20%, but not more than 50%, or CommonSpirit has the ability to exercise significant influence over operating and financial policies of the investee, it is accounted for under the equity method, and the income or loss is reflected in revenue from health-related activities, net. Ownership interests for which CommonSpirit's ownership is less than 20% or for which CommonSpirit does not have the ability to exercise significant influence, and a fair value is not readily determinable, are measured at lower of cost or market. See Note 10.

Self-Insurance Plans – The liability for self-insured reserves and claims represents the estimated ultimate net cost of all reported and unreported losses incurred through June 30. Actuarial estimates of uninsured losses as of June 30, 2024 and 2023, have been accrued as liabilities and include an actuarial estimate for claims incurred but not reported ("IBNR"). CommonSpirit has insurance coverage in place for amounts in excess of the self-insured retention for workers' compensation and professional and general liabilities. The current and long-term portions of these liabilities are reflected accordingly in other accrued liabilities - current and other accrued liabilities - long-term in the accompanying consolidated balance sheets.

CommonSpirit is also self-insured for certain employee medical benefits. The liability for IBNR claims for these benefits is included in other accrued liabilities - current in the accompanying consolidated balance sheets.

Patient Accounts Receivable and Net Patient Revenue – Patient service revenue is reported at the amounts that reflect the consideration CommonSpirit expects to be paid in exchange for providing patient care. These amounts

are due from patients, third-party payors (including health insurers and government programs) and others and include consideration for retroactive revenue adjustments due to settlement of audits and reviews. Generally, performance obligations for patients receiving inpatient acute care services and outpatient services are recognized over time as services are provided. Net patient revenue is primarily comprised of hospital and physician services.

Performance obligations are generally satisfied over a period of less than one year. As such, CommonSpirit has elected to apply the optional exemption provided in Financial Accounting Standards Board Accounting Standards Codification, *Revenue from Contracts with Customers*, and is not required to disclose the aggregate amount of the transaction price allocated to performance obligations that are unsatisfied or partially unsatisfied at the end of the reporting period.

CommonSpirit determines the transaction price based on standard charges for services provided, reduced by contractual adjustments provided to third-party payors, discounts provided to uninsured and underinsured patients in accordance with CommonSpirit's financial assistance policy, and implicit price concessions provided to uninsured and underinsured patients. CommonSpirit determines its estimates of contractual adjustments and discounts based on contractual agreements, its discount policy and historical experience. CommonSpirit determines its estimate of implicit price concessions based on its historical collection experience with these classes of patients using a portfolio approach as a practical expedient to account for patient contracts as collective groups rather than individually. CommonSpirit relies on the results of detailed reviews of historical write-offs and collections in estimating the collectability of accounts receivable. Updates to the hindsight analysis are performed at least quarterly using primarily a rolling 18-month collection history and write-off data. Subsequent changes to estimates of the transaction price are generally recorded as adjustments to net patient revenue in the period of the change.

Subsequent changes that are determined to be the result of an adverse change in a third-party payor's ability to pay are recorded as bad debt expense in purchased services and other in the accompanying consolidated statements of operations and changes in net assets. Bad debt expense for 2024 and 2023 was not significant.

Agreements with third-party payors typically provide for payments at amounts less than established charges. A summary of the payment arrangements included in net patient revenue follows:

Medicare: Payments for inpatient services are generally made on a prospectively determined rate based on clinical diagnosis. Certain facilities receive cost-based reimbursement. Hospital outpatient services are generally paid based on prospectively determined rates. Physician services are paid based upon established fee schedules.

Medicaid: Payments for inpatient services are generally made on a prospectively determined rate based on clinical diagnosis or on a per case or per diem basis. Hospital outpatient services and physician services are paid based upon established fee schedules, a cost basis reimbursement methodology or discounts from established charges.

Commercial: Payments for inpatient and outpatient services provided to patients covered under commercial insurance policies are paid using a variety of payment methodologies, including per diem and case rates.

Self-Pay and Other: Payment agreements with uninsured or underinsured patients, along with other responsible entities, including institutions, other hospitals and other government payors, are based on a variety of payment methodologies.

Net patient revenue includes estimated settlements under payment agreements with third-party payors. Settlements with third-party payors are accrued on an estimated basis in the period in which the related services are rendered and adjusted in future periods as final settlements are determined. These settlements are estimated and evaluated based on the terms of the payment agreement with the payor, correspondence from the payor and historical settlement activity.

Premium Revenue – CommonSpirit has at-risk agreements with various payors to provide medical services to enrollees. Under these agreements, CommonSpirit receives monthly payments based on the number of enrollees, regardless of services actually performed by CommonSpirit. CommonSpirit accrues costs when services are rendered under these contracts, including estimates of IBNR claims and amounts receivable/payable under risk-sharing arrangements. The IBNR accrual includes an estimate of the costs of services for which CommonSpirit is responsible, including out-of-network services, and is recorded in other accrued liabilities - current.

Financial Assistance (Charity Care) – Charity care is free or discounted health services provided to persons who cannot afford to pay and who meet CommonSpirit's criteria for financial assistance. The amount of services written off as charity quantified at customary charges was \$2.1 billion and \$2.0 billion for 2024 and 2023, respectively. CommonSpirit estimates the cost of charity care by calculating a ratio of cost to usual and customary charges and applying that ratio to the usual and customary uncompensated charges associated with providing care to patients who qualify for charity care. This amount is not included in net patient revenue in the accompanying consolidated statements of operations and changes in net assets. The estimated cost of charity care associated with write-offs in 2024 and 2023 was \$559 million and \$487 million, respectively. See Note 20.

Other Operating Revenue – Other operating revenue includes grant revenues, including funds received from the Coronavirus Aid, Relief, and Economic Security Act ("CARES Act"), including the Provider Relief Funds ("CARES PRF") and Employee Retention Credits ("ERC"), American Rescue Plan Act of 2021 ("ARP Rural") funds, retail pharmacy revenues, management services revenues, rental revenues, cafeteria revenues, certain contributions released from restrictions, gains on sales of assets and joint venture interests, and other nonpatient care revenues.

Contributions and Net Assets With Donor Restrictions – Gifts are reported as net assets with donor restrictions if they are received with donor stipulations that limit the use of the donated assets. When a donor restriction expires, that is, when a stipulated time restriction ends or purpose restriction is met, net assets with donor restrictions related to capital purchases are reclassified as net assets without donor restrictions and reflected as net assets released from restrictions used for the purchase of property and equipment in the accompanying consolidated statements of operations and changes in net assets, whereas net assets with donor restrictions related to other gifts are reclassified as net assets without restrictions and recorded as other operating revenue. Gifts received with no restrictions are recorded as contributions in operating revenues. Gifts of long-lived operating assets, such as property and equipment, are reported as additions to net assets without donor restrictions, unless otherwise specified by the donor.

Unconditional promises to give cash and other assets to CommonSpirit are recorded at fair value at the date the promise is received using a discount rate based on the U.S. Treasury yield rates and are generally due within five years. Conditional promises to give are recorded when the conditions have been substantially met. Donor indications of intentions to give are not recorded; such gifts are recorded at fair value only upon actual receipt of the gift or pledge. Investment income on net assets with donor restrictions is classified pursuant to the intent or requirement of the donor.

Total net assets with donor restrictions are \$1.2 billion and \$1.1 billion as of June 30, 2024 and 2023, respectively. Of these net assets with donor restrictions, endowment net assets totaled \$328 million and \$302 million in 2024 and 2023, respectively. Endowment assets, which are primarily to be used for equipment and expansion, research and education, or charity purposes, include donor-restricted funds that CommonSpirit must hold in perpetuity or for a donor-specified period. Changes in endowment net assets primarily relate to investment returns, contributions and appropriations for expenditures. CommonSpirit preserves the fair value of these gifts as of the date of donation unless otherwise stipulated by the donor. Donor-restricted endowment funds are classified as net assets with donor restrictions until those amounts are appropriate or accumulate donor-restricted endowment funds: (1) the duration and preservation of the fund, (2) the purposes of the organization and the donor-restricted endowment funds: (1) the duration and preservation of the fund, (4) the possible effects of inflation and deflation, (5) the expected total return from income and the appreciation of investments, (6) other resources of CommonSpirit, and (7) the investment policies of CommonSpirit.

CommonSpirit has investment and spending policies for endowment assets designed to provide a predictable stream of funding to programs supported by its endowments while seeking to maintain the purchasing power of the endowment assets.

Endowment assets are invested in a manner that is intended to produce results that achieve the respective benchmark while assuming a moderate level of investment risk. Actual returns in any given year may vary from this amount. To satisfy its long-term rate-of-return objectives, CommonSpirit relies on a total return strategy in which investment returns are achieved through both capital appreciation (realized and unrealized) and current yield (interest and dividends). CommonSpirit targets a diversified asset allocation to achieve its long-term return objectives within prudent risk constraints. *Community Benefits* – As part of its mission, CommonSpirit provides services to the poor and benefits for the broader community. The costs incurred to provide such services are included in excess (deficit) of revenues over expenses in the accompanying consolidated statements of operations and changes in net assets. CommonSpirit prepares a summary of unsponsored community benefit expense in accordance with Internal Revenue Service Form 990, Schedule H, and the Catholic Health Association of the United States ("CHA") publication, *A Guide for Planning and Reporting Community Benefit*. See Note 20.

Interest Expense – Interest expense on debt issued for construction projects is capitalized until the projects are placed in service. Interest expense, net, includes interest and fees on debt, net of these capitalized amounts. See Note 16.

Income Taxes – CommonSpirit has established its status as an organization exempt from income taxes under Internal Revenue Code Section 501(c)(3) and the laws of the states in which it operates, and as such, is generally not subject to federal or state income taxes. However, CommonSpirit's exempt organizations are subject to income taxes on net income derived from a trade or business regularly carried on, which does not further CommonSpirit's exempt purposes. No significant income tax provision has been recorded in the accompanying consolidated financial statements for net income derived from an unrelated trade or business.

CommonSpirit's for-profit subsidiaries account for income taxes related to its operations. The for-profit subsidiaries recognize deferred tax assets and liabilities for temporary differences between the financial reporting basis and the tax basis of their assets and liabilities, along with net operating loss and tax credit carryovers, for tax positions that meet the more-likely-than-not recognition criteria. Changes in recognition or measurement are reflected in the period in which the change in judgment occurs.

CommonSpirit's taxable entities did not have any material unrecognized income tax expense as of June 30, 2024 or 2023. CommonSpirit reviews its tax positions quarterly and has determined that there are no material uncertain tax positions that require recognition in the accompanying consolidated financial statements.

Performance Indicator – Management considers excess (deficit) of revenues over expenses to be CommonSpirit's performance indicator. Excess (deficit) of revenues over expenses includes all changes in net assets without donor restrictions except for the effect of contributions with donor restrictions, contribution from business combinations, changes in accounting principles, net assets released from restrictions used for purchase of capital and operations, change in funded status of pension and other postretirement benefit plans, gains and losses from discontinued operations and other changes, including change in ownership interests held by controlled subsidiaries.

Operating and Nonoperating Activities – CommonSpirit's primary purpose is to provide a variety of health carerelated activities, education and other benefits to the communities in which it operates. Activities directly related to the furtherance of this purpose are recorded as operating activities. Other activities outside of this mission are reported as nonoperating activities. Such activities include net investment income (loss), gain (loss) on early extinguishment of debt, income tax expense, changes in fair value and cash payments of interest rate swaps, other components of net periodic postretirement costs, and the nonoperating component of Joint Operating Agreement ("JOA") income share adjustments.

Special Charges – Included within purchased services and other are certain non-routine, nonrecurring costs that are unusual in nature. These costs, referred to as special charges, primarily relate to impairment of long-lived assets, certain contract termination costs, certain integration activities that are specific to long-term value capture efforts, and severance costs related to system-wide reductions in force. Amounts recorded for the periods ended June 30, 2024 and 2023, are not material to the consolidated financial statements.

Related Parties - CommonSpirit includes institutions that participate in student financial assistance programs authorized by Title IV of the Higher Education Act of 1965 ("Title IV, HEA Program"). In order to participate in Title IV, HEA Program, the institutions must comply with standards outlined in 34 C.F.R. 668 Subpart B. As required under this standard the institutions participating in this program have policies in place regarding the identification and disclosure of any transactions with related parties and do not have any material related-party transactions for the years ended June 30, 2024 or 2023.

Subsequent Events – CommonSpirit has evaluated subsequent events occurring between the end of the most recent fiscal year and September 25, 2024, the date the consolidated financial statements were issued. See Notes 3 and 13.

3. ACQUISITIONS, AFFILIATIONS AND DIVESTITURES

In February 2024, CommonSpirit entered into an agreement to transfer two hospitals, along with associated clinics in San Francisco, to The University of California- San Francisco Health. The associated assets and liabilities were classified as held for sale as of June 30, 2024, to be recorded as held for sale, within other current assets and other accrued liabilities – current, respectively, in the associated consolidated balance sheets. The transfer was finalized in August 2024 and the operations of the facilities held for sale are not material to the consolidated statement of operations and changes in net assets.

In August 2023, CommonSpirit and AdventHealth effected an agreement to transition to direct management of their respective care sites that comprised Centura Health (the "Transition"), with CommonSpirit directly operating and managing its hospitals and affiliated clinics in Colorado, western Kansas and Utah, and AdventHealth directly operating and managing its Adventist hospitals and their affiliated clinics in Colorado. The Transition did not have a material effect on the financial condition or operations of CommonSpirit, taken as a whole.

In February 2023, CommonSpirit entered into an asset purchase agreement to acquire substantially all of the assets of a regional health system, including five hospitals, over 40 clinics, and other ambulatory services in Utah for total consideration of \$705 million and initiation of a 15-year master lease agreement for real property on which the primary health care facilities are located, with minimum annual payments of approximately \$95 million. This master lease agreement is recorded as a finance lease, within long-term debt in the consolidated financial statements. The transaction closed in May 2023. The facilities acquired support the mission and strategy to better serve the health care needs of the communities in Utah.

The following summarized the fair value estimate of the assets acquired and liabilities assumed as of the acquisition (in millions):

Current assets	\$ 34
Property and equipment, net	75
Right of use operating lease assets	1
Other long-term assets, net	610
Other accrued liabilities - current	(9)
Operating lease liabilities	 (6)
Total contribution of net assets	\$ 705

In September 2022, CommonSpirit sold the facilities and assets of MercyOne, a regional health system in Iowa, to Trinity Health for a gross purchase price of \$613 million. MercyOne had operated under a Joint Operating Agreement between Trinity Health and CommonSpirit. The transaction is not material to the consolidated statement of operations and changes in net assets.

4. COVID-19 PANDEMIC

The CARES PRF provided stimulus in the form of financial aid to cover extensive emergency funding to hospitals and providers through existing mechanisms to prevent, prepare for, and respond to COVID-19. For the years ended June 30, 2024 and 2023, \$0 and \$254 million, respectively, was recognized within other operating revenue as earned.

ERC of \$34 million, net, and \$189 million, net, were recorded in the years ended June 30, 2024 and 2023, respectively. These payroll tax credits relate to qualified wages paid from March 13, 2020 through September 30, 2021.

All grants and tax credits recorded are subject to subsequent audits by the applicable regulatory agencies providing the funds.

5. NET PATIENT AND PREMIUM REVENUE

The percentage of inpatient and outpatient services, calculated on the basis of usual and customary charges, is as follows for the years ended June 30:

	2024	2023
Inpatient services	48%	48%
Outpatient services	52%	52%

Patient revenue, net of contractual discounts and adjustments and implicit price concessions, is comprised of the following for the years ended June 30 (in millions):

	2024			2023
Government	\$	18,470	\$	15,845
Contracted		13,042		12,251
Self-pay and other		2,448		2,339
Net patient revenue	<u>\$</u>	33,960	\$	30,435

Government payor type includes Medicare fee for service, Medicare capitated, Medicare managed care fee for service, Medicaid fee for service, Medicaid capitated and Medicaid managed care fee for service patient accounts. Contracted payor type includes contracted rate payors and commercial capitated patient accounts.

Total net patient and premium revenues by service line are as follows for the years ended June 30 (in millions):

	2024			2023		
Hospitals	\$	31,465	\$	28,064		
Physician organizations		3,196		2,986		
Long-term care and home care		256		261		
Other		552		517		
Total net patient and premium revenue	\$	35,469	\$	31,828		

6. OTHER CURRENT ASSETS

Other current assets consist of the following as of June 30 (in millions):

	2024			2023
Inventories	\$	839	\$	819
Receivables, other than patient accounts receivable		1,048		883
Broker receivables for unsettled investment trades		962		535
Assets held for sale		133		-
Prepaid expenses		468		440
Other		84		56
Total other current assets	\$	3,534	\$	2,733

7. CASH AND INVESTMENTS

CommonSpirit's cash and investments include consolidated membership interests in the CSH OIP as of June 30, 2024 and 2023. Short-term and long-term investments also include assets limited as to use set aside by CommonSpirit for future long-term purposes as outlined below as of June 30 (in millions):

	2024	2023
Cash and cash equivalents	\$ 1,983	\$ 1,677
Short-term investments	300	539
Long-term investments	16,879	16,483
Total cash and investments	19,162	18,699
Less:		
Held for self-insured claims	1,963	1,885
Under bond indenture agreements for debt service	102	66
Donor-restricted	596	589
Other	951	703
Total assets limited as to use	3,612	3,243
Unrestricted cash and investments	<u>\$ 15,550</u>	\$ 15,456

8. FAIR VALUE MEASUREMENTS

CommonSpirit accounts for certain assets and liabilities at fair value or on a basis that approximates fair value. A fair value hierarchy for valuation inputs categorizes the inputs into three levels based on the extent to which inputs used in measuring fair value are observable in the market. Each fair value measurement is reported in one of the three levels and is determined by the lowest level of input that is significant to the fair value measurement in its entirety. These levels are:

Level 1: Quoted prices are available in active markets for identical assets or liabilities as of the measurement date. Financial assets in this category include money market funds, U.S. Treasury securities and listed equities.

Level 2: Pricing inputs are based upon quoted prices for similar instruments in active markets, quoted prices for identical or similar instruments in markets that are not active and model-based valuation techniques for which all significant assumptions are observable in the market or can be corroborated by observable market data for substantially the full term of the assets or liabilities. Financial assets and liabilities in this category generally include asset-backed securities, corporate bonds and loans, municipal bonds and derivative instruments.

Level 3: Pricing inputs are generally unobservable for the assets or liabilities and include situations where there is little, if any, market activity for the investment. The inputs into the determination of fair value require management's judgment or estimation of assumptions that market participants would use in pricing the assets or liabilities. The fair values are therefore determined using model-based techniques that include option pricing models, discounted cash flow models and similar techniques.

	2024							
	in Ma Id Inst	Quoted Prices in Active Markets for Identical Instruments (Level 1)		Significant Other Observable Inputs (Level 2)		Significant Unobservable Inputs (Level 3)		Total
Assets								
Cash and short-term investments	\$	2,288	\$	197	\$	-	\$	2,485
U.S. government securities		792		888		-		1,680
U.S. corporate bonds		50		629		-		679
U.S. equity securities		1,586		1		-		1,587
Foreign government securities		-		71		-		71
Foreign corporate bonds		3		228		-		231
Foreign equity securities		1,464		3		-		1,467
Structured debt		-		478		-		478
Private equity		-		-		118		118
Multi-strategy hedge funds		30		-		-		30
Real estate		5		7		-		12
Community Investment Program		-		-		198		198
Other investments		217		9		_		226
Assets measured at fair value	\$	6,435	\$	2,511	\$	316		9,262
Assets at NAV								9,900
Total assets							\$	19,162
Liabilities								
Derivative instruments	\$	-	\$	97	\$	-	\$	97
Other		2		-		91		93
Total liabilities	\$	2	\$	97	\$	91	\$	190

The following represents assets and liabilities measured at fair value or at the NAV practical expedient on a recurring basis as of June 30 (in millions):

	2023											
	Quoted Prices in Active Markets for Identical Instruments (Level 1)		in Active Markets for Identical Instruments		SignificantOtherSignificantObservableUnobservableInputsInputs(Level 2)(Level 3)		Significant Unobservable Inputs		Unobservable Inputs			Total
Assets												
Cash and short-term investments	\$	1,961	\$	258	\$	-	\$	2,219				
U.S. government securities		911		673		-		1,584				
U.S. corporate bonds		44		598		-		642				
U.S. equity securities		1,867		1		-		1,868				
Foreign government securities		-		72		-		72				
Foreign corporate bonds		4		224		-		228				
Foreign equity securities		1,769		5		-		1,774				
Structured debt		-		436		-		436				
Private equity		5		-		73		78				
Multi-strategy hedge funds		1		-		-		1				
Real estate		28		7		-		35				
Community Investment Program		-		-		155		155				
Other investments		169		3		_		172				
Assets measured at fair value	\$	6,759	\$	2,277	\$	228		9,264				
Assets at NAV								9,435				
Total assets							\$	18,699				
Liabilities												
Derivative instruments	\$	-	\$	135	\$	-	\$	135				
Other		2		-		97		99				
Total liabilities	\$	2	\$	135	\$	97	\$	234				

Assets and liabilities measured at fair value on a recurring basis reflected in the table above are reported in short-term investments, long-term investments, current liabilities and other liabilities – long-term in the accompanying consolidated balance sheets.

The Level 2 and 3 instruments listed in the fair value hierarchy tables above use the following valuation techniques and inputs:

For marketable securities, such as U.S. and foreign government securities, U.S. and foreign corporate bonds, U.S. and foreign equity securities, mortgage and asset-backed securities, and structured debt, in the instances where identical quoted market prices are not readily available, fair value is determined using quoted market prices and/or other market data for comparable instruments and transactions in establishing prices, discounted cash flow models and other pricing models. These inputs to fair value are included in industry-standard valuation techniques, such as the income or market approach. CommonSpirit classifies all such investments as Level 2.

For private equity investments where no fair value is readily available, the fair value is determined using models that take into account relevant information considered material. Due to the significant unobservable inputs present in these valuations, CommonSpirit classifies all such investments as Level 3.

The fair value of collateral held under securities lending program is classified as Level 2. The collateral held under this program is placed in commingled funds whose underlying investments are valued using techniques similar to those used for the marketable securities noted above. Amounts reported do not include noncash collateral of \$596 million and \$561 million as of June 30, 2024 and 2023, respectively.

The fair value of assets and liabilities for derivative instruments, such as interest rate swaps classified as Level 2, is determined using an industry standard valuation model, which is based on a market approach. A credit risk spread (in basis points) is added as a flat spread to the discount curve used in the valuation model. Each leg is discounted and the difference between the present value of each leg's cash flows equals the fair value of the swap.

Related to investments valued using the NAV per share practical expedient, management also performs, on a regular basis when information is available, various validations and testing of NAV provided and determines that the investment managers' valuation techniques are compliant with fair value measurement accounting standards.

The following table and explanations identify attributes relating to the nature and risk of investments for which fair value is determined using a calculated NAV as of June 30, 2024 (in millions):

	-	NAV Practical Expedient	 funded mitments	Redemption Frequency (if Currently Eligible)	Redemption Notice Period
Private equity	(1) \$	1,590	\$ 1,695	- Daily, Weekly,	-
Multi-strategy hedge funds	(2)	2,320	-	Monthly, Quarterly, Semi-annually, Annually	1 - 90 days
Real estate	(3)	1,069	148	Quarterly	45 - 90 days
Commingled funds - debt securities	(4)	986	81	Daily, Monthly, Quarterly	1 - 90 days
Commingled funds - equity securities Total	(5)	3,935 9,900	\$ 1,924	Daily, Weekly, Bi- Weekly, Monthly, Bi- Monthly, Quarterly	1 - 90 days

(1) This category includes private equity funds that specialize in providing capital to a variety of investment groups, including, but not limited to, venture capital, leveraged buyout, mezzanine debt, distressed debt and other situations. There are no provisions for redemptions during the life of these funds. Distributions from each fund will be received as the underlying investments of the funds are liquidated, estimated as of June 30, 2024, to be over the next 14 years.

(2) This category includes investments in hedge funds that pursue diversification of both domestic and foreign fixed income and equity securities through multiple investment strategies. The primary objective for these funds is to seek attractive long-term, risk-adjusted absolute returns. Under certain circumstances, an otherwise redeemable investment or portion thereof could become restricted. The following table reflects the various redemption frequencies, notice periods and any applicable lock-up periods or gates to redemption as of June 30, 2024:

Percentage of the Value of Category (2)		Redemption	Redemption Notice	Redemption Locked Up Until	Redemption Gate % of Account
Total	Subtotal	Frequency	Period	(if applicable)	(if applicable)
7.5%	7.5%	Annually	60 days	up to 2 years	up to 50.0%
44.8%	2.1%	Quarterly	45 days	up to 2 years	up to 20.0%
	30.3%	Quarterly	55- 65 days	up to 2 years	up to 12.5% - 50.0%
	12.4%	Quarterly	90 days	up to 1 year	up to 12.5% - 25.0%
31.8%	21.2%	Monthly	30 - 45 days	-	up to 16.7% - 20.0%
	10.6%	Monthly	90 days	-	up to 20.0%
4.6%	4.6%	Weekly	3 days	-	-
1.7%	1.7%	Daily	1 day	-	-
9.6%	9.6%	None	None	up to 2 years	-

- (3) This category includes investments in real estate funds that invest primarily in institutional-quality commercial and residential real estate assets within the U.S. and investments in publicly traded real estate investment trusts. Investments representing 17% of the value of investments in this category do not have provisions for redemptions during the life of these funds. Distributions will be received as the underlying investments of the funds are liquidated, estimated as of June 30, 2024, to be over the next 14 years.
- (4) This category includes investments in commingled funds that invest primarily in domestic and foreign debt and fixed income securities, the majority of which are traded in over-the-counter markets. Also included in this category are commingled fixed income funds that provide capital in a variety of mezzanine debt, distressed debt and other special debt securities situations. Investments representing approximately 16% of the value of investments in this category do not have provisions for redemptions during the life of these funds. Distributions will be received as the underlying investments of the funds are liquidated, estimated as of June 30, 2024, to be over the next five years.
- (5) This category includes investments in commingled funds that invest primarily in domestic or foreign equity securities with multiple investment strategies. A majority of the funds attempt to match or exceed the returns of specific equity indices. Investments representing approximately 67% of the value of investments in this category do not have provisions for redemptions during the life of these funds.

9. PROPERTY AND EQUIPMENT, NET

Property and equipment, net, consists of the following as of June 30 (in millions):

	2024		2023
Land and improvements	\$	2,019	\$ 2,100
Buildings		15,705	15,488
Equipment		11,195	 10,432
Total		28,919	28,020
Add: Construction in progress		2,558	2,202
Less: Accumulated depreciation		(14,312)	 (13,033)
Property and equipment, net	\$	17,165	\$ 17,189

10. OWNERSHIP INTERESTS IN HEALTH-RELATED ACTIVITIES

Joint Operating Agreements – CommonSpirit participates in JOAs with hospital-based organizations in three separate markets. The agreements generally provide for, among other things, joint management of the combined operations of the local facilities included in the JOAs through Joint Operating Companies ("JOC"). CommonSpirit retains ownership of the assets, liabilities, equity, revenues and expenses of the CommonSpirit facilities that participate in the JOAs. The financial statements of the CommonSpirit facilities managed under all JOAs are included in the accompanying consolidated financial statements. Transfers of assets from facilities owned by the JOA participants generally are restricted under the terms of the agreements.

As of June 30, 2024, CommonSpirit has investment interests of 50% in JOCs based in Ohio. As of June 30, 2023, CommonSpirit has investment interests of 65% and 50% in JOCs based in Colorado and Ohio, respectively. CommonSpirit's interests in the JOCs are included in ownership interests in health-related activities in the accompanying consolidated balance sheets and totaled \$236 million and \$326 million as of June 30, 2024 and 2023, respectively. CommonSpirit recognizes its investment in all JOCs under the equity method of accounting. The JOCs provide varying levels of services to the related JOA sponsors, and operating expenses of the JOCs are allocated to each sponsoring organization. See Note 3.

Other Ownership Interests in Health-Related Activities – In addition to the JOCs above, CommonSpirit has significant ownership interests that are accounted for under the equity method and reflected in the accompanying consolidated balance sheets in ownership interests in health-related activities. CommonSpirit's significant ownership interests are as follows:

- CommonSpirit's ownership interest in Conifer Health Solutions ("Conifer") was 23.8% as of June 30, 2024 and 2023. Conifer provides revenue cycle services and health information management solutions for a portion of CommonSpirit's acute care operations.
- CommonSpirit's ownership interest in Premier Health was 22% as of June 30, 2024 and 2023.
- CommonSpirit's ownership interest in Phoenix Children's Hospital was 20% as of June 30, 2024 and 2023.
- CommonSpirit's ownership interest in Mercy Care was 49.75% as of June 30, 2024 and 2023.

The following table summarizes the financial position and results of operations for the significant health-related activities discussed above, unless otherwise specified, which are accounted for under the equity method, as of and for the 12 months ended June 30, or a portion of the periods thereof while held by CommonSpirit (in millions):

	2024					
	Hospitals JOC		Other	Total		
Total assets	\$ 5,605	\$ 750	\$ 4,341	\$ 10,696		
Total liabilities	2,722	279	895	3,896		
Total net assets	2,883	471	3,446	6,800		
Total operating revenues, net	3,995	538	6,097	10,630		
Excess (deficit) of revenues over expenses	315	(200)	486	601		
Investment at June 30 recorded in ownership interests in						
health-related activities	590	236	1,329	2,155		
Income (loss) recorded in revenue from health-related						
activities, net	65	(101)	111	75		

	2023						
	Hospitals	JOCs	Other	Total			
T. 1	¢ 5040	ф <u>104</u> С	¢ 4100	¢ 10 207			
Total assets	\$ 5,242	\$ 1,046	\$ 4,109	\$ 10,397			
Total liabilities	2,676	447	1,126	4,249			
Total net assets	2,566	599	2,983	6,148			
Total operating revenues, net	3,431	547	6,190	10,168			
Excess (deficit) of revenues over expenses	156	(181)	518	493			
Investment at June 30 recorded in ownership interests in							
health-related activities	529	326	1,207	2,062			
Income (loss) recorded in revenue from health-related							
activities, net	(9)	(92)	163	62			

Other than the investments described above, ownership interests totaling \$1.1 billion as of June 30, 2024 and 2023, are not material individually to the consolidated financial statements.

11. OTHER LONG-TERM ASSETS, NET

Other long-term assets, net, consist of the following as of June 30 (in millions):

	2024		2023
Notes receivable, primarily secured	\$ 92	\$	56
Provider fee receivable, long-term	675		257
Goodwill	964		962
Intangible assets - definite-lived, net	101		123
Intangible assets - indefinite-lived	672		661
Donor-restricted assets	573		517
Other	 285		312
Total other long-term assets, net	\$ 3,362	\$	2,888

Goodwill is measured as of the effective date of a business combination as the excess of the aggregate of the fair value of consideration transferred over the fair value of the tangible and intangible assets acquired and liabilities assumed. See Note 3.

Intangible assets consist primarily of trademarks, trademark agreements, noncompete agreements, certificates of need, and other contracts, and are recorded at fair value using various methods based on the nature of the asset. Definite-lived intangible assets are amortized using the straight-line method over the estimated useful lives of the assets.

Goodwill and intangible assets whose lives are indefinite are not amortized and are evaluated for impairment at least annually or when circumstances indicate a possible impairment may exist. \$12 million of impairment on goodwill and intangibles was recorded for the year ended June 30, 2023. No impairment on goodwill or intangible assets was recorded for the year ended June 30, 2024.

The aggregate amortization expense related to intangible assets is \$11 million and \$10 million for the years ended June 30, 2024 and 2023, respectively, and is recorded in depreciation and amortization in the accompanying consolidated statements of operations and changes in net assets. Estimated amortization expense related to intangible assets is \$7 million in 2025, 2026, 2027, 2028 and 2029, and \$66 million thereafter.

12. OTHER ACCRUED LIABILITIES – CURRENT

Other accrued liabilities – current consists of the following as of June 30 (in millions):

	2024	2023
Construction retention and contracts payable	\$ 58	\$ 71
Liabilities held for sale	53	-
Liabilities due to medical groups and physicians	68	74
Capitation claims	104	115
Due to government agencies	94	75
Accrued interest expense	164	166
Operating lease liabilities	269	264
Self-insured reserves and claims	459	453
Broker payables for unsettled investments trades	1,351	975
Due to unconsolidated affiliates	50	50
Third-party advances	363	-
Contract labor accrual	90	108
Medical fee accrual	152	117
Capital maintenance	141	132
Medical supplies	79	77
Other	 857	 796
Total other accrued liabilities - current	\$ 4,352	\$ 3,473

13. DEBT

The CommonSpirit Health Master Trust Indenture ("CommonSpirit MTI") has an Obligated Group ("CommonSpirit Obligated Group"). The CommonSpirit Obligated Group represents approximately 88% and 87% of consolidated revenues of CommonSpirit as of June 30, 2024 and 2023, respectively.

Debt, net of unamortized debt issuance costs, discounts and premiums consists of the following as of June 30 (in millions):

	2024	2023
Under the CommonSpirit MTI:		
Fixed rate debt:		
Fixed rate revenue bonds payable in installments through 2055;		
interest at 3.00% to 7.00%	\$ 5,987	\$ 4,954
Fixed rate taxable bonds payable in installments through 2065;		
interest at 1.55% to 6.46%	8,470	7,748
Taxable term loan payable in 2025; interest at 2.95%	250	250
Total fixed rate debt	14,707	12,952
Variable rate debt:		
Direct purchase bonds payable in installments through 2029;		
interest set at prevailing market rates (5.23% at June 30, 2024)	90	90
Floating rate notes payable with mandatory tender through 2025;		
interest set at prevailing market rates (5.28% at June 30, 2024)	153	153
Variable rate demand bonds payable in installments through 2047;		
interest set at prevailing market rates (3.05% to 4.25% at June 30, 2024)	247	247
Auction rate certificates payable in installments through 2042;		
interest set at prevailing market rates (3.99% to 6.00% at June 30, 2024)	240	240
Variable rate term loans payable through 2027; (6.13% to 6.23% at June 30, 2024)	545	695
Bank line of credit maturing in 2028; interest set at prevailing market rates	-	606
Commercial paper notes with maturities ranging from 12 to 270 days at June 30,		
2024; interest set at prevailing market rates (5.40% to 6.00% at June 30, 2024)	307	851
Total variable rate debt	1,582	2,882
Total debt under CommonSpirit MTI	16,289	15,834
Other:		
Various notes payable and other debt payable in installments	740	789
Finance lease obligations	1,774	1,737
Total debt	18,803	18,360
Less amounts classified as current	(1,006)	(1,966)
Less demand bonds subject to short-term liquidity arrangements	(247)	(247)
Total long-term debt	\$ 17,550	<u>\$ 16,147</u>

Scheduled principal debt payments, net of discounts and premiums, and considering obligations subject to shortterm liquidity arrangements as due according to their long-term amortization schedule, for the next five years and thereafter, are as follows (in millions):

	Del Thar	ng-Term ot Other n Demand Bonds	Other Subject to Short- Demand Term Liquidity		Total Debt
2025	\$	902	\$	97	\$ 999
2026		1,244		-	1,244
2027		645		-	645
2028		626		-	626
2029		228		-	228
Thereafter		12,699		150	 12,849
Subtotal		16,344		247	16,591
Finance lease obligations		1,774		-	1,774
Premium and Issuance cost, net		438		-	 438
Total	\$	18,556	\$	247	\$ 18,803

Fixed Rate Revenue Bonds – CommonSpirit has fixed rate revenue bonds outstanding, substantially all of which may be redeemed, in whole or in part, prior to the stated maturities without a premium.

Fixed Rate Taxable Bonds – CommonSpirit has taxable fixed rate bonds that are due in October 2025, 2029, 2030, 2049, and 2050, November 2027, 2040, 2041, 2042, 2052 and 2064 and December 2031, 2034 and 2054 as of June 30, 2024. Early redemption of the debt, in whole or in part, may require a premium depending on market rates.

Fixed Rate Taxable Term Loan – CommonSpirit has a taxable fixed rate term loan due in April 2025, classified as current debt.

Taxable Commercial Paper – CommonSpirit has a commercial paper program that permits the issuance of up to \$881 million in aggregate principal amount outstanding, with maturities limited to 270-day periods. The commercial paper program is backed by CommonSpirit's self-liquidity program, which is comprised of CommonSpirit's cash management and operating investment programs and dedicated bank lines of credit to ensure the availability of funds to purchase any commercial paper that the remarketing agent is unable to remarket.

Floating Rate Notes – CommonSpirit has floating rate notes ("FRNs") that bear interest at variable rates determined weekly and monthly. These FRNs are subject to mandatory tender on predetermined dates.

Variable Rate Direct Purchase Bonds – CommonSpirit has variable rate direct purchase bonds placed with holders that bear interest at variable rates determined monthly based upon a percentage of the Secured Overnight Financing Rate ("SOFR"), plus a spread. These bonds are subject to mandatory tender on predetermined dates.

Variable Rate Demand Bonds – CommonSpirit has variable rate bonds ("VRDBs") that are remarketed weekly and may be put at the option of the holders. Two of the four series of VRDBs, totaling \$150 million are backed by bank letters of credit, while the remaining two series of VRDBs, totaling \$97 million are supported through CommonSpirit's self-liquidity program (as discussed above). The bank letters of credit and the self-liquidity program ensure the availability of funds to purchase any bonds tendered that the remarketing agent is unable to remarket. The letters of credit supporting the VRDBs expire in March 2027.

Variable Rate Taxable Loan – CommonSpirit has two taxable variable rate term loans that bear interest at variable rates based on SOFR, plus a spread. The two loans are due in December 2025 and March 2027.

Auction Rate Certificates – CommonSpirit has \$240 million of auction rate certificates ("ARCs") that are remarketed weekly. The certificates are insured by Assured Guaranty. Holders of ARCs are required to hold the certificates until the remarketing agent can find a new buyer for any tendered certificates.

Notes Payable to Banks Under Credit Agreements – CommonSpirit maintains a \$900 million syndicated line of credit facility for working capital, letters of credit, capital expenditures and other general corporate purposes. There were no amounts outstanding under the syndicated line of credit as of June 30, 2024. This credit facility expires in March 2028.

CommonSpirit maintains a \$65 million of dedicated line of credit to support the organizations self-liquidity program, to be used to fund tenders of VRDBs and maturing principal of commercial paper due to a failed remarketing. The line of credit expires in June 2026. No amounts have been drawn.

CommonSpirit maintains a \$35 million single bank line of credit facility to be used for the issuance of standby letters of credit. The credit facility expires in March 2028. No amounts have been drawn.

2025 *Financing Activity* – In July 2024, CommonSpirit entered into a \$103 million term loan to redeem the Series 2019B-1 Washington Health Care Facilities Authority Revenue Bonds in full. The term loan is scheduled to mature July 2026.

In July 2024, CommonSpirit issued \$160 million of taxable commercial paper notes. Proceeds were used to finance the purchase of certain previously leased real estate.

In August 2024, CommonSpirit drew \$200 million on its syndicated line of credit for working capital purposes.

2024 *Financing Activity* – In July 2023, CommonSpirit drew \$265 million on its syndicated line of credit for the redemption in full of the Catholic Health Initiatives Series 2013D Taxable Bonds.

In August 2023, CommonSpirit entered into a \$265 million term loan to refinance the \$265 million draw on its syndicated line of credit. The term loan is scheduled to mature August 2024.

In December 2023, CommonSpirit renewed a \$65 million line of credit used to support its self-liquidity program scheduled to mature in December 2023, to June 2024.

In December 2023, CommonSpirit renewed a \$345 million term loan scheduled to mature in April 2024, to December 2025.

In February 2024, CommonSpirit renewed two letters of credit used to support two series of VRDBs of \$75 million each scheduled to expire in March 2024 to March 2027. This did not change the terms, provisions or classification of the VRDBs.

In March 2024, CommonSpirit drew \$150 million on its syndicated line of credit for working capital purposes.

In March 2024, CommonSpirit issued \$2.0 billion of taxable fixed rate bonds at par, with repayments of \$775 million, \$725 million and \$489 million to be made in December 2031, 2034 and 2054 respectively. Proceeds were used to refund \$545 million of commercial paper notes, \$265 million of taxable term loan, \$156 million of outstanding balances on its syndicated line of credit and pay cost of issuance expenses. Proceeds were also used to refund \$1.0 billion of taxable fixed rate bonds, which were placed in escrow, and the bonds were defeased.

In March 2024, CommonSpirit issued \$1.0 billion of tax-exempt fixed rate bonds, at a premium. Proceeds were used to refund \$600 million of short-term loans, refund \$19 million of tax-exempt fixed rate bonds and reimburse prior capital expenditures and fund future capital expenditures. The bonds mature in December 2054.

In March 2024, CommonSpirit entered into a \$250 million term loan. Proceeds were used to refund outstanding balances on its syndicated line of credit. The term loan is scheduled to mature December 2025.

In March 2024, CommonSpirit entered into a \$200 million term loan. Proceeds were used to refund outstanding balances on its syndicated line of credit. The term loan is scheduled to mature March 2027.

In May 2024, CommonSpirit repaid \$150 million of outstanding balances on its syndicated line of credit.

In June 2024, CommonSpirit renewed a \$65 million line of credit used to support its self-liquidity program scheduled to mature in June 2024, to June 2026.

2023 *Financing Activity* – In October 2022, CommonSpirit issued \$807 million of taxable fixed rate bonds at par, with repayments of \$507 million and \$300 million to be made in November 2027 and 2052, respectively. Proceeds were used to refund \$800 million of taxable fixed rate bonds and pay cost of issuance expenses.

In October 2022, CommonSpirit issued \$497 million of tax-exempt fixed rate bonds, at a premium. Proceeds were used to reimburse prior capital expenditures and to fund future capital expenditures. The bonds mature in November 2052.

In November 2022, CommonSpirit drew \$150 million on its syndicated line of credit for working capital purposes.

In December 2022, CommonSpirit drew \$300 million on its syndicated line of credit for working capital purposes.

In December 2022, CommonSpirit issued \$297 million of taxable commercial paper notes to redeem in full, the California Health Facilities Financing Authority Revenue Bonds, Series 2014B.

In March 2023, CommonSpirit renewed its \$900 million syndicated line of credit. This credit facility expires in March 2028.

In March 2023, CommonSpirit renewed and renegotiated its single bank line of credit facility used to issue standby letters of credit. The credit facility amount was reduced from \$85 million to \$35 million and will expire in March 2028.

In April 2023, CommonSpirit entered into two short-term loans of \$350 million and \$345 million with two separate banks to fund certain acquisitions.

In May 2023, CommonSpirit renewed the \$90 million Colorado Health Facilities Authority Variable Rate Direct Placement bonds, Series 2013C to December 2028.

In May 2023, CommonSpirit redeemed in full \$9 million of the Colorado Health Facilities Authority Variable Rate bonds, Series 2015A.

14. DERIVATIVE INSTRUMENTS

CommonSpirit's derivative instruments include 30 floating-to-fixed rate interest rate swaps and one basis swap as of June 30, 2024. CommonSpirit uses interest rate swaps to manage interest rate risk associated with outstanding variable rate debt. Under the floating-to-fixed rate swaps, CommonSpirit receives a percentage of SOFR, plus a spread and pays a fixed rate. The basis swap allows CommonSpirit Health to receive a percentage of SOFR, plus a spread and pay a percentage of the Securities Industry and Financial Markets Association ("SIFMA") index.

CommonSpirit's derivative instruments also includes seven total return swaps as of June 30, 2024. CommonSpirit receives a fixed rate and pays a variable rate percentage of SIFMA, plus a spread. CommonSpirit uses these total return swaps to reduce interest expense associated with the underlying fixed rate debt.

The following table shows the outstanding notional amount of derivative instruments measured at fair value, net of credit value adjustments, as reported in the accompanying consolidated balance sheets as of June 30, 2024 and 2023 (in millions):

	Maturity Date of Derivatives	Interest Rate	Notional Amount Outstanding		-	Fair Value	
				2024			
Interest rate swaps	2025 - 2047	3.2% - 4.0%	\$	1,793	\$	(97)	
Total return swaps	2028 - 2030	SIFMA plus spread	_	451		-	
Total derivative instruments				2,244		(97)	
Cash collateral						27	
Derivative instruments, net			\$	2,244	\$	(70)	
				20	23		
Interest rate swaps	2024 - 2047	3.2% - 4.0%	\$	1,877	\$	(135)	
Total return swaps	2024 - 2030	SIFMA plus spread		485		_	
Total derivative instruments				2,362		(135)	
Cash collateral				_		58	
Derivative instruments, net			\$	2,362	\$	(77)	

CommonSpirit's interest rate swaps mature between 2025 and 2047. CommonSpirit has the right to terminate the swaps prior to maturity for any reason. The termination value would be the fair value or the replacement cost of the swaps, depending on circumstances. The derivative agreements have certain early termination triggers caused by an event of default or a termination event. The events of default include failure to make payment when due, failure to give notice of a termination event, cash on hand dropping below a specified number of days and defaults under other agreements (cross-default provision). Termination events can include credit ratings dropping below a defined minimum credit rating threshold by either party.

CommonSpirit has \$160 million notional of interest rate swaps that are insured and have a negative fair value of \$15 million as of June 30, 2024. In the event the insurer is downgraded below specified minimum credit rating, the counterparties have the right terminate the swaps if CommonSpirit Health does not provide alternative credit support acceptable to them within 30 days of being notified of the downgrade. If both the insurer and CommonSpirit Health are downgraded below a specified minimum credit rating, the counterparties have the right to terminate the swaps.

CommonSpirit has \$1.6 billion notional amount of interest rate swaps that are not insured, of which the counterparties have various rights to terminate \$256 million notional. These include the outstanding notional amounts of \$100 million and \$96 million at each five-year anniversary date commencing in March 2028 and September 2028, respectively. Swaps in the outstanding notional amounts of \$60 million have a mandatory put in March 2028. The termination value would be the fair value or the replacement cost of the swaps, depending on the circumstances. These interest rate swaps with the optional and mandatory put options have a negative fair value of \$15 million as of June 30, 2024. The remaining uninsured swaps in the notional amount of \$1.4 billion have a negative fair value of \$67 million as of June 30, 2024.

15. LEASES

CommonSpirit enters into operating and finance leases primarily for buildings and equipment and determines if an arrangement is a lease at inception of the contract. For leases with terms greater than 12 months, CommonSpirit records the related right-of-use ("ROU") asset and lease liability at the present value of lease payments over the contract term using a risk-free interest rate, subject to certain adjustments. CommonSpirit does not separate contract lease and non-lease components except for a class of underlying assets related to supply agreements, which include associated equipment. Certain building lease agreements require CommonSpirit to pay maintenance, repairs, property taxes and insurance costs, which are variable amounts based on actual costs incurred during each applicable period. Such costs are not included in the determination of the ROU asset or lease liability. Lease costs also include escalating rent payments that are not fixed at commencement but are based on the Consumer Price Index or other measure of cost inflation. Future changes in the indices are included within variable lease costs. Certain leases include one or more options to renew the lease at the end of the initial term, with renewal terms that generally extend the lease at the then market rate of rental payment. Certain leases also include an option to buy the underlying asset at or a short time prior to the termination of the lease. All such options are at CommonSpirit's discretion and are evaluated at the commencement of the lease, with only those that are reasonably certain of exercise included in determining the appropriate lease term and lease type.

The components of lease cost, net for the year ended June 30 are as follows (in millions):

	2024		2	2023
Operating lease cost	\$	350	\$	301
Variable lease cost		146		101
Short-term rent expense		27		71
Amortization of right-of-use assets		124		53
Interest on finance lease liabilities		61		13
Sublease income		(19)		(13)
Total lease cost, net	\$	689	\$	526

Following is supplemental consolidated balance sheet information related to leases as of June 30 (in millions):

Lease Type	Balance Sheet Classification	2024		2023	
Operating Leases: Operating lease ROU assets Operating lease obligations - current Operating lease obligations - long-term	Right-of-use operating lease assets Other accrued liabilities - current Operating lease liabilities	\$	1,687 269 1,582	\$	1,676 264 1,586
Finance Leases: Finance lease ROU assets Current finance lease liabilities Long-term finance lease liabilities	Property and equipment, net Current portion of long-term debt Long-term debt, net of current portion	\$	1,680 104 1,670	\$	1,700 88 1,649

Supplemental cash flow and other information related to leases for the years ended June 30 are as follows (in millions):

	2024		2023	
ROU assets obtained in exchange for new operating lease liabilities	\$	357	\$	222
ROU assets obtained in exchange for new finance lease liabilities		198		1,449
Cash paid for amounts included in the measurement of lease liabilities:				
Operating cash flows from operating leases		357		316
Operating cash flows from finance leases		61		21
Financing cash flows from finance leases		95		53
Weighted-average remaining lease term:				
Operating leases		11 years		9 years
Finance leases		14 years		16 years
Weighted-average discount rate:				
Operating leases		2.6%		2.3%
Finance leases		3.9%		3.8%

Commitments related to operating and finance leases for each of the next five years and thereafter as of June 30, 2024, are as follows (in millions):

	Operating		Finance]	Fotal
2025	\$	314	\$	171	\$	485
2026		298		168		466
2027		244		169		413
2028		203		165		368
2029		177		157		334
Thereafter		944		1,490		2,434
Total minimum future lease payments		2,180		2,320		4,500
Less: Imputed interest		(329)		(546)		(875)
Total lease liabilities		1,851		1,774		3,625
Less: current lease liabilities		(269)		(104)		(373)
Total long-term lease liabilities	\$	1,582	\$	1,670	\$	3,252

16. INTEREST EXPENSE, NET

The components of interest expense, net, include the following (in millions):

	:	2023		
Interest and fees on debt	\$	731	\$	593
Capitalized interest expense		(35)		(39)
Interest expense, net	<u>\$</u>	696	\$	554

17. RETIREMENT PROGRAMS

CommonSpirit maintains defined benefit pension plans and other postretirement benefit plans that cover most CommonSpirit employees. Benefits for both types of plans are generally based on age, years of service and employee compensation.

Certain of CHI's plans were frozen in previous years, and benefits earned by employees through that time period remain in the retirement plans where employees continue to receive interest credits and vesting credits, if applicable.

Actuarial valuations are performed for all of the plans. These valuations are dependent on various assumptions. These assumptions include the discount rate and the expected rate of return on plan assets (for pension), which are important elements of expense and liability measurement. Other assumptions involve demographic factors such as retirement age, mortality, turnover, and the rate of compensation increases. CommonSpirit evaluates all assumptions in conjunction with the valuation updates and modifies them as appropriate. In the years ended June 30, 2024 and 2023, the actuarial gains were primarily driven by the change in discount rate assumption.

Pension costs and other postretirement benefit costs are allocated over the service period of the employees in the plans. The principle underlying this accounting is that employees render service ratably over the period, and therefore, the effects in the accompanying consolidated statements of operations and changes in net assets follow the same pattern. Net actuarial gains and losses are amortized to expense on a plan-by-plan basis when they exceed the accounting corridor. The accounting corridor is a defined range within which amortization of net gains and losses is not required and is equal to 10% of the greater of the plan assets or benefit obligations. Gains or losses outside of the corridor are subject to amortization over the average employee future service period.

Contributions to the defined benefit pension plans are based on actuarially determined amounts sufficient to meet the benefits to be paid to plan participants. CommonSpirit Health management believes the majority of its plans qualify under a church plan exemption, and as such, are not subject to Employee Retirement Income Security Act funding requirements. CommonSpirit's funding policy requires that, at a minimum, contributions equal the unfunded normal cost, and will result in the plans being fully funded using the long-term rate assumptions. Contributions to these funded plans are anticipated to be \$174 million in 2025, which exceeds the funding policy minimum contribution.

The accumulated benefit obligation exceeds plan assets for the defined benefit plans and postretirement benefit plans in the aggregate for the years ended June 30, 2024 and 2023.

The following summarizes the benefit obligations and funded status for the defined benefit pension and postretirement benefit plans (in millions):

	2024		2023	
Change in benefit obligation:				
Benefit obligation at beginning of year	\$	11,525	\$ 11,874	
Service cost		296	313	
Interest cost		578	523	
Actuarial gain		(337)	(512)	
Settlements		(498)	(45)	
Benefits paid		(698)	 (628)	
Benefit obligation at end of year	\$	10,866	\$ 11,525	
Accumulated benefit obligation	\$	10,460	\$ 11,080	
Change in plan assets:				
Fair value of plan assets at beginning of year	\$	9,716	\$ 9,722	
Actual return on plan assets		723	540	
Settlements		(483)	(22)	
Employer contributions		198	104	
Benefits paid		(698)	(628)	
Acquisitions and other		(26)	-	
Fair value of plan assets at end of year, net	\$	9,430	\$ 9,716	
Funded status	\$	(1,436)	\$ (1,809)	

The change in net actuarial gain of \$618 million is included in the statement of changes in net assets for the year ended June 30, 2024. The actuarial gain of \$176 million for the year ended June 30, 2024 and losses for the year ended June 30, 2023, are \$442 million.

The settlement component of net periodic benefit cost is recognized in the accompanying consolidated statements of operations and changes in net assets within nonoperating income (loss).

The following table summarizes the assumptions used to determine benefit obligations as of and for the year ended June 30:

	2024	2023
To determine benefit obligations:		
Discount rate	5.3% - 5.6%	4.5% - 5.4%
Rate of compensation increase	4.0%	4.0%
Weighted-average interest credit rate for		
cash balance plans and other applicable plans	5.4%	7.4%
To determine net periodic benefit cost:		
Discount rate	4.7% - 5.4%	4.3% - 5.0%
Expected return on plan assets	4.3% - 7.4%	3.4% - 7.2%
Rate of compensation increase	3.8% - 4.0%	3.8%
Weighted-average interest credit rate for		
cash balance plans and other applicable plans	5.0% - 10.7%	5.0% - 9.2%

The following table summarizes the components of net periodic benefit cost recognized in the accompanying consolidated statements of operations and changes in net assets for the years ended June 30 (in millions):

		2024	2	023	
Service cost	\$	296	\$	313	
Interest cost		578		531	
Expected return on plan assets		(642)		(659)	
Settlements		163		14	
Net prior service credit amortization		(1)		(1)	
Net actuarial loss amortization		42		54	
Net periodic benefit cost	<u>\$</u>	436	\$	252	

The service cost amount above is recorded in salaries and benefits in the accompanying consolidated statements of operations and changes in net assets. All other costs of net periodic benefit cost above are reflected in nonoperating income (loss) in the consolidated statements of operations and changes in net assets.

The following represents the fair value of plan assets, net, measured on a recurring basis as of June 30 (in millions). See Note 8 for the definition of Levels 1 and 2 in the fair value hierarchy and investments valued using the NAV practical expedient and discussion regarding fair value measurement. Amounts reported do not include noncash collateral of \$405 million and \$524 million as of June 30, 2024 and 2023, respectively.

	2024					
	Quote	ed Prices				
	in	Active	Sign	ificant		
	Mar	kets for		ther		
	Ide	entical	Obse	ervable		
		ruments		puts		
		evel 1)		vel 2)	1	Fotal
Assets						
Cash and short-term investments	\$	307	\$	3	\$	310
U.S. government securities		941		50		991
U.S. corporate bonds		153		485		638
U.S. equity securities		711		-		711
Foreign government securities		-		53		53
Foreign corporate bonds		-		85		85
Foreign equity securities		861		2		863
Structured debt		-		30		30
Real estate		3		-		3
Other		-		12	_	12
Assets measured at fair value		2,976		720		3,696
Assets at NAV:						
U.S. government securities						6
U.S. corporate bonds						480
U.S. equity securities						672
Foreign corporate bonds						83
Foreign equity securities						1,950
Private equity						1,523
Hedge funds Real estate						814
						485
Total assets					\$	9,709
Other plan assets (liabilities)						
Due from brokers for unsettled						22
investment trades						
Due to brokers for unsettled						(301)
investment trades						
Fair value of plan assets, net					\$	9,430

			202	23		
	Quote	d Prices				
		Active	Signi	ficant		
	Mar	kets for	-	her		
	Ide	Identical		rvable		
	Instr	uments	In	outs		
	(Le	vel 1)	-	vel 2)	7	Fotal
Assets		_				
Cash and short-term investments	\$	193	\$	8	\$	201
U.S. government securities		763		51		814
U.S. corporate bonds		245		457		702
U.S. equity securities		721		1		722
Foreign government securities		-		24		24
Foreign corporate bonds		-		80		80
Foreign equity securities		988		2		990
Structured debt		-		13		13
Real estate		8		-		8
Other		1		4		5
Assets measured at fair value	\$	2,919	\$	640		3,559
Assets at NAV:						
U.S. government securities						320
U.S. corporate bonds						813
U.S. equity securities						675
Foreign corporate bonds						85
Foreign equity securities						1,585
Private equity						1,440
Hedge funds						862
Real estate						516
Total assets					\$	9,855
Other plan assets (liabilities)						
Due from brokers for unsettled						36
investment trades						
Due to brokers for unsettled						(175)
investment trades						/
Fair value of plan assets, net					\$	9,716
					Ψ	>,,10

The following table summarizes the weighted-average asset allocations by asset category for the pension plans as of June 30:

	2024	2023
Cash and cash equivalents	3%	2%
U.S. government securities	10%	12%
U.S. corporate bonds	12%	15%
U.S. equity securities	14%	14%
Foreign corporate bonds	2%	2%
Foreign equity securities	29%	26%
Private equity	16%	15%
Other	14%	14%
Total	100%	100%

The asset allocation policy for the pension plans for 2024 is as follows: public equity, 48%; fixed income, 23%; private equity, 16%; hedge funds, 6%; real assets, 5%; and cash and opportunistic, 2%.

The asset allocation policy for the pension plans for 2023 is as follows: public equity, 45%; fixed income, 28%; private equity, 15%; hedge funds, 5%; real assets, 5%; and cash and opportunistic, 2%.

CommonSpirit's investment strategy for the assets of the pension plans is designed to achieve returns to meet obligations and grow the assets of the portfolios longer term, consistent with a prudent level of risk. The strategy balances the liquidity needs of the pension plans with the long-term return goals necessary to satisfy future obligations. The target asset allocation is diversified across traditional and non-traditional asset classes. Diversification is also achieved through participation in U.S. and non-U.S. markets, market capitalization, and investment manager style and philosophy. The complementary investment styles and approaches used by both traditional and alternative investment managers are aimed at reducing volatility while capturing the equity premium from the capital markets over the long term. Risk tolerance is established through consideration of plan liabilities, plan funded status and corporate financial condition. Consistent with CommonSpirit's fiduciary responsibilities, the fixed income allocation generally provides for security of principal to meet near-term expenses and obligations. Periodic reviews of the market values and corresponding asset allocation percentages are performed to determine whether a rebalancing of the portfolio is necessary.

CommonSpirit's pension plan portfolio return assumptions for 2024 and 2023 were based on the long-term weighted-average returns of comparative market indices for the asset classes represented in the portfolio and expectations about future returns.

The following benefit payments, which reflect expected future service, are expected to be paid during the years ended June 30 (in millions):

2025	\$ 735
2026	818
2027	865
2028	748
2029	767
2030 - 2034	 4,086
Total	\$ 8,019

CommonSpirit maintains defined contribution retirement plans for most employees. Employer contributions to those plans of \$428 million and \$409 million for 2024 and 2023, respectively, included in salaries and benefits in the accompanying consolidated statements of operations and changes in net assets, are primarily based on a percentage of a participant's contribution.

18. COMMITMENTS, CONTINGENT LIABILITIES, GUARANTEES AND OTHER

The following summary encompasses matters related to litigation, regulatory and compliance matters, and developments thereto.

General – The health care industry is subject to voluminous and complex laws and regulations of federal, state and local governments. Compliance with such laws and regulations can be subject to future government review and interpretation as well as regulatory actions unknown or unasserted at this time. These laws and regulations include, but are not necessarily limited to, the rules governing licensure, accreditation, controlled substances, privacy, government program participation, government reimbursement, antitrust, anti-kickback, prohibited referrals by physicians, false claims, and in the case of tax-exempt organizations, the requirements of tax exemption. Management believes CommonSpirit is materially in compliance with all applicable laws and regulations of the Medicare and Medicaid programs. Compliance with such laws and regulations is complex and can be subject to future governmental interpretation as well as significant regulatory action, including fines, penalties and exclusion from the Medicare and Medicaid programs. Certain CommonSpirit entities have been contacted by governmental agencies regarding alleged violations of Medicare practices for certain services. Additionally, certain CommonSpirit entities have identified and self-disclosed potential instances of noncompliance with applicable regulations. In the opinion of management after consultation with legal counsel, the ultimate outcome of these matters will not have a material adverse effect on CommonSpirit's consolidated financial statements.

In recent years, government activity has increased with respect to investigations and allegations of wrongdoing. In addition, during the course of business, CommonSpirit becomes involved in civil litigation. Management assesses the probable outcome of unresolved litigation and investigations and records contingent liabilities reflecting estimated liability exposure. Following is a discussion of matters of note.

Cybersecurity Incident – On October 2, 2022, CommonSpirit experienced a ransomware attack ("the Cybersecurity Incident") that impacted certain of its systems. Upon discovering the attack, CommonSpirit took immediate steps to protect its IT systems, contain the incident, begin an investigation, and maintain continuity of care. CommonSpirit engaged leading cybersecurity specialists to support its investigation, and notified law enforcement and the United States Department of Health and Human Services. In April 2023, CommonSpirit completed notifications to individuals whose data was potentially impacted by the Cybersecurity Incident.

The Cybersecurity Incident has had an estimated adverse financial impact of approximately \$160 million to date, which includes lost revenues from the associated business interruption, the costs incurred to remediate the issues and other related business expenses, and is exclusive of any potential insurance related recoveries. CommonSpirit's cyber insurers were immediately notified and CommonSpirit recorded insurance recoveries within unrestricted revenue of \$60 million during fiscal 2024. The insurance recovery process will continue through fiscal year 2025. CommonSpirit is unable to predict the final amount of insurance recoveries at this time.

The organization is aware of lawsuits filed as potential class actions against CommonSpirit regarding the Cybersecurity Incident. There can be no assurance that the resolution of this matter will not affect the financial condition or operations of CommonSpirit, taken as a whole.

Seismic Standards – The State of California issued seismic safety standards in 1994, with the final seismic upgrade requirements to be in place by 2030, of which the timelines have been amended on several occasions. The regulations called for a specific reclassification of structural building upgrades to be in place by January 2013. Buildings retrofitted or built to the new seismic standards may remain in an acute care service beyond 2030.

Each of the acute care service buildings at CommonSpirit's California facilities either: (1) already meets the standards in effect until 2030, (2) is not subject to these standards, (3) will not be used for acute care services beyond the extended deadline, or (4) is scheduled to undergo remediation before applicable deadline dates. The amount of capital required for meeting the 2030 standards, both structural and/or non-structural, is not yet determined, but is anticipated to be material.

In addition to the foregoing, in late 2014, the State of California's Office of Statewide Health Planning and Development department created a new seismic performance category allowing buildings that were previously required to be upgraded to meet the 2030 standards or decommissioned by 2030 to remain in use indefinitely if

they could be retrofitted to meet certain new standards. CommonSpirit is undertaking the necessary evaluation of its buildings, to be completed by 2025, to test the viability of their continued use beyond 2030.

Long-term Contracts – CommonSpirit has entered into certain Master Services Agreements ("MSAs") with related parties for the purchase of revenue cycle management services that terminate in fiscal years 2031 and 2033. The agreements are amended from time to time and are subject to annual adjustments for inflation and achievement of certain performance levels, which reflect market terms. These amounts are recorded in purchased services and other in the accompanying statements of operations and changes in net assets. The MSAs are subject to significant penalties for cancellation without cause.

Purchase Commitments – CommonSpirit has entered into various agreements that require certain minimum purchases of goods and services, including management services agreements for information and clinical technology and sponsorship agreements, at levels consistent with normal business requirements. Excluding the long-term contracts noted above, outstanding unconditional purchase commitments were approximately \$668 million as of June 30, 2024.

19. FUNCTIONAL EXPENSES

CommonSpirit provides health care services, including inpatient, outpatient, ambulatory, long-term care and community-based services to individuals within the various geographic areas supported by its facilities. Expenses for these program services represent costs that are controllable by operational leadership. Support services include administration, financial services and purchasing, financial planning and budgeting, information technology, risk management, public relations, human resources, cash, debt and investment management, legal, mission services, and other functions that are supported centrally for all of CommonSpirit and are driven by CommonSpirit leadership.

Following is a summary of the program and support services provided for the years ended June 30, 2024 and 2023 (in millions):

				2024				
		rogram	ProgramSupport Services -Services -Management and		Support Services - Fundraising			
	Services - Management and Health care Administrative							
			inistrative	Total			Expenses	
Salaries and benefits	\$	17,817	\$	1,290	\$	25	\$	19,132
Supplies		5,612		215		-		5,827
Purchased services and other		9,883		1,053		49		10,985
Depreciation and amortization		1,350		108		-		1,458
Interest expense		555		141		-		696
Total operating expenses	\$	35,217	\$	2,807	\$	74	\$	38,098

		2023							
		rogram	Support Services -		Support				
	Se	Services -		rvices - Management and		Services -			
	Не	alth care	Adm	Administrative		Fundraising		Expenses	
Salaries and benefits	\$	16,773	\$	1,191	\$	24	\$	17,988	
Supplies		5,326		164		-		5,490	
Purchased services and other		8,767		1,048		60		9,875	
Depreciation and amortization		1,242		168		-		1,410	
Interest expense		458		96				554	
Total operating expenses	\$	32,566	\$	2,667	\$	84	\$	35,317	

20. UNSPONSORED COMMUNITY BENEFIT EXPENSE (UNAUDITED)

Unsponsored community benefits are programs or activities that provide treatment and/or promote health and healing as a response to identified community needs. These benefits (a) generate a low or negative margin, (b) respond to the needs of special populations, such as persons living in poverty and other disenfranchised persons, (c) supply services or programs that would likely be discontinued, or would need to be provided by another nonprofit or government provider, if the decision was made on a purely financial basis, (d) respond to public health needs, and/or (e) involve education or research that improves overall community health.

The unpaid costs of Medicaid/Medi-Cal include \$865 million and \$451 million in direct benefit expense related to the California provider fee program in 2024 and 2023, respectively, and direct offsetting revenue related to the program of \$1.8 billion and \$939 million for 2024 and 2023, respectively.

Benefits for the Poor include services provided to persons who are low-income or medically indigent and cannot afford to pay for health care services because they have insufficient resources and/or are uninsured or underinsured. Serving these populations helps to achieve health equity.

Benefits for the Broader Community refer to programs in the general communities that CommonSpirit serves, including but beyond those for low-income and vulnerable persons. Most services for the broader community are aimed at improving the health and welfare of the overall community. CommonSpirit provides services to nonprofit organizations that promote the total health of their local communities, including the development of and connection to health and social services, support for affordable housing and healthy food, increasing opportunities for jobs and job training, and expanding access to health care for uninsured and underinsured persons.

Financial Assistance (Charity Care) is free or discounted health services provided to persons who cannot afford to pay and who meet CommonSpirit's criteria for financial assistance.

Net Community Benefit, excluding the unpaid cost of Medicare, is the total cost incurred after deducting direct offsetting revenue from government programs, patients, and other sources of payment or reimbursement for services provided to program patients. Restricted revenue from grants, fees and other sources of payment or reimbursement for services provided to patients, program participants and the community also are included in direct offsetting revenue.

Following is a summary of CommonSpirit's community benefits for 2024 for all operations, in terms of services to the poor and benefits for the broader community, which has been prepared in accordance with Internal Revenue Service Form 990, Schedule H and the CHA publication, *A Guide for Planning and Reporting Community Benefit* (dollars in millions):

	Unaudited							
	Total Benefit Expense		Direct Offsetting Revenue		Net Community Benefit		% of Total Expenses	
Benefits for the poor:								
Traditional charity care	\$	559	\$	-	\$	559	1.4%	
Unpaid costs of Medicaid / Medi-Cal		8,317		(6,904)		1,413	3.6%	
Other means-tested programs		15		(13)		2	0.0%	
Community services:								
Community health services		85		(31)		54	0.2%	
Subsidized health services		87		(61)		26	0.1%	
Cash and in-kind contributions		52		(4)		48	0.1%	
Community building activities		4		(1)		3	0.0%	
Community benefit operations		12		-		12	<u>0.0</u> %	
Total community services for the poor		240		(97)		143	0.4%	
Total benefits for the poor		9,131		(7,014)		2,117	<u>5.4</u> %	
Benefits for the broader community:								
Community services:								
Community health services		40		(10)		30	0.1%	
Health professions education		456		(95)		361	0.9%	
Subsidized health services		141		(106)		35	0.1%	
Research		60		(51)		9	0.0%	
Cash and in-kind contributions		14		-		14	0.1%	
Community building activities		4		(1)		3	0.0%	
Community benefit operations		5		-		5	<u>0.0</u> %	
Total benefits for the broader community		720		(263)		457	<u>1.2</u> %	
Total community benefits	\$	9,851	\$	(7,277)	\$	2,574	<u>6.6</u> %	
Unpaid costs of Medicare		8,026		(6,379)		1,647	<u>4.3</u> %	
Total community benefits, including	¢	17.077	¢	(12 (50)	ሰ	4 00 1	10.00/	
unpaid costs of Medicare	\$	17,877	\$	(13,656)	\$	4,221	10.9%	

The comparable amount of net community benefit was \$3 billion for 2023, or \$5 billion including the unpaid cost of Medicare.

* * *